

www.venturo.com

TABLE OF CONTENTS ET18KX INSTRUCTION MANUAL

SECTION 100	DESCRIPTION & SPECIFICATIONS
21301	ET18KX SPECIFICATIONS & OPERATING FEATURES
	ET18KX SPECIFICATIONS & OPERATING FEATURES
21302	
21390	INSTALLATION DIMENSIONS - ET18KX
19930	19825 BASE MOUNTING DIMENSIONS
21392	CAPACITY CHART - ET18KX 8-12-16 FT
19288	TYPICAL REINFORCEMENT FOR MOUNTING CRANE ON TOP OF SERVICE BODY
14510	INSTALLATION DRAWING - 17350 MOUNTING PEDESTAL
SECTION 150	SAFETY
15394	VEHICLE & CRANE ELECTRICAL HAZARD INFORMATION
850711	SAFETY & HAZARDS - GENERAL
21393	DECAL PLACEMENT
21353	SAFETY DECALS (PAGE 1 OF 2)
21384	SAFETY DECALS (PAGE 2 OF 2)
21354	GREASE & OIL DECALS FOR ET CRANES
21356	MODEL & CAPACITY DECALS FOR ET18KX
21330	NODEL & CALACITY DECAES FOR ETIONA
SECTION 200	INSTALLATION
19959	CABLE & BATTERY REQUIREMENTS - ET AND HT CRANES
15660	BATTERY CABLE INSTALLATION DRAWING
19947	ET18/25K(X) ELECTRICAL INSTALLATION
22245	WIRE ROPE INSTALLATION DRAWING
SECTION 300	MAINTENANCE & SERVICE
21306	MAINTENANCE & SERVICE ET18KX LUBRICATION AND MAINTENANCE CHART
	MAINTENANCE & SERVICE
21306 19963	MAINTENANCE & SERVICE ET18KX LUBRICATION AND MAINTENANCE CHART MINIMUM VOLTAGE TEST
21306 19963 SECTION 400	MAINTENANCE & SERVICE ET18KX LUBRICATION AND MAINTENANCE CHART MINIMUM VOLTAGE TEST REPLACEMENT PARTS
21306 19963 <u>SECTION 400</u> 21394	MAINTENANCE & SERVICE ET18KX LUBRICATION AND MAINTENANCE CHART MINIMUM VOLTAGE TEST REPLACEMENT PARTS ET18KX REPLACEMENT PARTS DRAWING
21306 19963 SECTION 400 21394 21395	MAINTENANCE & SERVICE ET18KX LUBRICATION AND MAINTENANCE CHART MINIMUM VOLTAGE TEST REPLACEMENT PARTS ET18KX REPLACEMENT PARTS DRAWING ET18KX REPLACEMENT PARTS LIST
21306 19963 SECTION 400 21394 21395 21389	MAINTENANCE & SERVICE ET18KX LUBRICATION AND MAINTENANCE CHART MINIMUM VOLTAGE TEST REPLACEMENT PARTS ET18KX REPLACEMENT PARTS DRAWING ET18KX REPLACEMENT PARTS LIST REPLACEMENT FASTENERS LIST
21306 19963 SECTION 400 21394 21395 21389 21310	MAINTENANCE & SERVICE ET18KX LUBRICATION AND MAINTENANCE CHART MINIMUM VOLTAGE TEST REPLACEMENT PARTS ET18KX REPLACEMENT PARTS DRAWING ET18KX REPLACEMENT PARTS LIST REPLACEMENT FASTENERS LIST 21200 - 8-12-16 FT BOOM ASSEMBLY
21306 19963 SECTION 400 21394 21395 21389 21310 21322	MAINTENANCE & SERVICE ET18KX LUBRICATION AND MAINTENANCE CHART MINIMUM VOLTAGE TEST REPLACEMENT PARTS ET18KX REPLACEMENT PARTS DRAWING ET18KX REPLACEMENT PARTS LIST REPLACEMENT FASTENERS LIST 21200 - 8-12-16 FT BOOM ASSEMBLY 21200 BOOM REPLACEMENT PARTS LIST
21306 19963 SECTION 400 21394 21395 21389 21310 21322 21275	MAINTENANCE & SERVICE ET18KX LUBRICATION AND MAINTENANCE CHART MINIMUM VOLTAGE TEST REPLACEMENT PARTS ET18KX REPLACEMENT PARTS DRAWING ET18KX REPLACEMENT PARTS LIST REPLACEMENT FASTENERS LIST 21200 - 8-12-16 FT BOOM ASSEMBLY 21200 BOOM REPLACEMENT PARTS LIST 21276 ANTI-TWO-BLOCK SYSTEM REPLACEMENT PARTS
21306 19963 SECTION 400 21394 21395 21389 21310 21322 21275 21397	MAINTENANCE & SERVICE ET18KX LUBRICATION AND MAINTENANCE CHART MINIMUM VOLTAGE TEST REPLACEMENT PARTS ET18KX REPLACEMENT PARTS DRAWING ET18KX REPLACEMENT PARTS LIST REPLACEMENT FASTENERS LIST 21200 - 8-12-16 FT BOOM ASSEMBLY 21200 BOOM REPLACEMENT PARTS LIST 21276 ANTI-TWO-BLOCK SYSTEM REPLACEMENT PARTS 21354 ELECTRICAL COMPONENT DRAWING
21306 19963 SECTION 400 21394 21395 21389 21310 21322 21275 21397 21388	MAINTENANCE & SERVICE ET18KX LUBRICATION AND MAINTENANCE CHART MINIMUM VOLTAGE TEST REPLACEMENT PARTS ET18KX REPLACEMENT PARTS DRAWING ET18KX REPLACEMENT PARTS LIST REPLACEMENT FASTENERS LIST 21200 - 8-12-16 FT BOOM ASSEMBLY 21200 BOOM REPLACEMENT PARTS LIST 21276 ANTI-TWO-BLOCK SYSTEM REPLACEMENT PARTS 21354 ELECTRICAL COMPONENT DRAWING ET18KX WIRING DIAGRAM WITH ANTI-TWO-BLOCK
21306 19963 SECTION 400 21394 21395 21389 21310 21322 21275 21397 21388 19368	MAINTENANCE & SERVICE ET18KX LUBRICATION AND MAINTENANCE CHART MINIMUM VOLTAGE TEST REPLACEMENT PARTS ET18KX REPLACEMENT PARTS DRAWING ET18KX REPLACEMENT PARTS LIST REPLACEMENT FASTENERS LIST 21200 - 8-12-16 FT BOOM ASSEMBLY 21200 BOOM REPLACEMENT PARTS LIST 21276 ANTI-TWO-BLOCK SYSTEM REPLACEMENT PARTS 21354 ELECTRICAL COMPONENT DRAWING ET18KX WIRING DIAGRAM WITH ANTI-TWO-BLOCK 16780 SWIVEL TERMINAL ASSEMBLY REPLACEMENT PARTS
21306 19963 SECTION 400 21394 21395 21389 21310 21322 21275 21397 21388 19368 22076	MAINTENANCE & SERVICE ET18KX LUBRICATION AND MAINTENANCE CHART MINIMUM VOLTAGE TEST REPLACEMENT PARTS ET18KX REPLACEMENT PARTS DRAWING ET18KX REPLACEMENT PARTS LIST REPLACEMENT FASTENERS LIST 21200 - 8-12-16 FT BOOM ASSEMBLY 21200 BOOM REPLACEMENT PARTS LIST 21276 ANTI-TWO-BLOCK SYSTEM REPLACEMENT PARTS 21354 ELECTRICAL COMPONENT DRAWING ET18KX WIRING DIAGRAM WITH ANTI-TWO-BLOCK 16780 SWIVEL TERMINAL ASSEMBLY REPLACEMENT PARTS 22060 REPLACEMENT PARTS - 4 FUNCTON PENDANT CONTROL
21306 19963 SECTION 400 21394 21395 21389 21310 21322 21275 21397 21388 19368 22076 21407	MAINTENANCE & SERVICE ET18KX LUBRICATION AND MAINTENANCE CHART MINIMUM VOLTAGE TEST REPLACEMENT PARTS ET18KX REPLACEMENT PARTS DRAWING ET18KX REPLACEMENT PARTS LIST REPLACEMENT FASTENERS LIST 21200 - 8-12-16 FT BOOM ASSEMBLY 21200 BOOM REPLACEMENT PARTS LIST 21276 ANTI-TWO-BLOCK SYSTEM REPLACEMENT PARTS 21354 ELECTRICAL COMPONENT DRAWING ET18KX WIRING DIAGRAM WITH ANTI-TWO-BLOCK 16780 SWIVEL TERMINAL ASSEMBLY REPLACEMENT PARTS 22060 REPLACEMENT PARTS - 4 FUNCTON PENDANT CONTROL HYDRAULIC SYSTEM COMPONENTS REPLACEMENT PARTS DRAWING
21306 19963 SECTION 400 21394 21395 21389 21310 21322 21275 21397 21388 19368 22076 21407 20156	MAINTENANCE & SERVICE ET18KX LUBRICATION AND MAINTENANCE CHART MINIMUM VOLTAGE TEST EPLACEMENT PARTS ET18KX REPLACEMENT PARTS DRAWING ET18KX REPLACEMENT PARTS LIST REPLACEMENT FASTENERS LIST 21200 - 8-12-16 FT BOOM ASSEMBLY 21200 BOOM REPLACEMENT PARTS LIST 21200 BOOM REPLACEMENT PARTS LIST 21276 ANTI-TWO-BLOCK SYSTEM REPLACEMENT PARTS 21354 ELECTRICAL COMPONENT DRAWING ET18KX WIRING DIAGRAM WITH ANTI-TWO-BLOCK 16780 SWIVEL TERMINAL ASSEMBLY REPLACEMENT PARTS 22060 REPLACEMENT PARTS - 4 FUNCTON PENDANT CONTROL HYDRAULIC SYSTEM COMPONENTS REPLACEMENT PARTS DRAWING HYDRAULIC SYSTEM SCHEMATIC - ET18KX - ET25KX
21306 19963 SECTION 400 21394 21395 21389 21310 21322 21275 21397 21388 19368 22076 21407 20156 21054	MAINTENANCE & SERVICE ET18KX LUBRICATION AND MAINTENANCE CHART MINIMUM VOLTAGE TEST REPLACEMENT PARTS ET18KX REPLACEMENT PARTS DRAWING ET18KX REPLACEMENT PARTS LIST REPLACEMENT FASTENERS LIST 21200 - 8-12-16 FT BOOM ASSEMBLY 21200 BOOM REPLACEMENT PARTS LIST 21276 ANTI-TWO-BLOCK SYSTEM REPLACEMENT PARTS 21354 ELECTRICAL COMPONENT DRAWING ET18KX WIRING DIAGRAM WITH ANTI-TWO-BLOCK 16780 SWIVEL TERMINAL ASSEMBLY REPLACEMENT PARTS 22060 REPLACEMENT PARTS - 4 FUNCTON PENDANT CONTROL HYDRAULIC SYSTEM COMPONENTS REPLACEMENT PARTS DRAWING HYDRAULIC SYSTEM SCHEMATIC - ET18KX - ET25KX WINCH REPLACEMENT PARTS DRAWING & LIST
21306 19963 SECTION 400 21394 21395 21389 21310 21322 21275 21397 21388 19368 22076 21407 20156	MAINTENANCE & SERVICE ET18KX LUBRICATION AND MAINTENANCE CHART MINIMUM VOLTAGE TEST EPLACEMENT PARTS ET18KX REPLACEMENT PARTS DRAWING ET18KX REPLACEMENT PARTS LIST REPLACEMENT FASTENERS LIST 21200 - 8-12-16 FT BOOM ASSEMBLY 21200 BOOM REPLACEMENT PARTS LIST 21200 BOOM REPLACEMENT PARTS LIST 21276 ANTI-TWO-BLOCK SYSTEM REPLACEMENT PARTS 21354 ELECTRICAL COMPONENT DRAWING ET18KX WIRING DIAGRAM WITH ANTI-TWO-BLOCK 16780 SWIVEL TERMINAL ASSEMBLY REPLACEMENT PARTS 22060 REPLACEMENT PARTS - 4 FUNCTON PENDANT CONTROL HYDRAULIC SYSTEM COMPONENTS REPLACEMENT PARTS DRAWING HYDRAULIC SYSTEM SCHEMATIC - ET18KX - ET25KX
21306 19963 SECTION 400 21394 21395 21389 21310 21322 21275 21397 21388 19368 22076 21407 20156 21054	MAINTENANCE & SERVICE ET18KX LUBRICATION AND MAINTENANCE CHART MINIMUM VOLTAGE TEST REPLACEMENT PARTS ET18KX REPLACEMENT PARTS DRAWING ET18KX REPLACEMENT PARTS LIST REPLACEMENT FASTENERS LIST 21200 - 8-12-16 FT BOOM ASSEMBLY 21200 BOOM REPLACEMENT PARTS LIST 21276 ANTI-TWO-BLOCK SYSTEM REPLACEMENT PARTS 21354 ELECTRICAL COMPONENT DRAWING ET18KX WIRING DIAGRAM WITH ANTI-TWO-BLOCK 16780 SWIVEL TERMINAL ASSEMBLY REPLACEMENT PARTS 22060 REPLACEMENT PARTS - 4 FUNCTON PENDANT CONTROL HYDRAULIC SYSTEM COMPONENTS REPLACEMENT PARTS DRAWING HYDRAULIC SYSTEM SCHEMATIC - ET18KX - ET25KX WINCH REPLACEMENT PARTS DRAWING & LIST
21306 19963 SECTION 400 21394 21395 21389 21310 21322 21275 21397 21388 19368 22076 21407 20156 21054	MAINTENANCE & SERVICE ET18KX LUBRICATION AND MAINTENANCE CHART MINIMUM VOLTAGE TEST REPLACEMENT PARTS ET18KX REPLACEMENT PARTS DRAWING ET18KX REPLACEMENT PARTS LIST REPLACEMENT FASTENERS LIST 21200 - 8-12-16 FT BOOM ASSEMBLY 21200 BOOM REPLACEMENT PARTS LIST 21276 ANTI-TWO-BLOCK SYSTEM REPLACEMENT PARTS 21354 ELECTRICAL COMPONENT DRAWING ET18KX WIRING DIAGRAM WITH ANTI-TWO-BLOCK 16780 SWIVEL TERMINAL ASSEMBLY REPLACEMENT PARTS 22060 REPLACEMENT PARTS - 4 FUNCTON PENDANT CONTROL HYDRAULIC SYSTEM COMPONENTS REPLACEMENT PARTS DRAWING HYDRAULIC SYSTEM SCHEMATIC - ET18KX - ET25KX WINCH REPLACEMENT PARTS DRAWING & LIST



DESCRIPTION



SPECIFICATIONS



SPECIFICATIONS AND OPERATING FEATURES

ET18KX-8/16

SPECIFICATIONS

12 VOLT BATTERY OPERATED

18,000 FT-LBS OVERTURNING MOMENT (Or as limited by truck stability)

MOMENT OVERLOAD SYSTEM

TELESCOPIC BOOM	8 / 16		
BOOM HYD ELEVATION	-8° TO 75°		
BOOMHYDEXT	8 - 12 FT OR 12 - 16 FT		
BOOMMANUALEXT	4 FT		
CAPACITY	1125 LBS @ 16 FT REACH		
CAPACITY	4500 LBS @ 3 TO 4 FT REACH		
WIRE ROPE	5/16" DIA x 80 FT		
PENDANTCORDLENGTH	25 FT		

WINCH - 2250 LBS SINGLE LINE CAPACITY With Automatic Load Brake

ELECTRIC HYDRAULIC BOOM ELEVATION

ELECTRIC HYDRAULIC BOOM EXTENSION & RETRACTION - 4 FT STROKE

CONTINUOUS POWER ROTATION

REMOTE CONTROL PENDANT

25 ft Straight Cord with Four Environmentally Sealed Toggle Switches Protected by a Guard

MASTER DISCONNECT SWITCH

OUTRIGGERS AVAILABLE

Side Bracket Type Outriggers

Fold Away Type Outriggers

Pullout Type Outrigger System

		^{рате} 7-29-03	SECTION C120
ENIURO MFG., INC. CINCINNATI, OHIO	ET18KX-8/16	SUPERCEDES	21301

OVERLOAD SENSING SYSTEM

This crane is equipped with an Overload Sensing System. If the capacity of the crane is exceeded, the "Winch Up", "Boom Down", and "Boom Out" functions will be shut down. The "Winch Down", "Boom Up", and "Boom In" functions will continue to operate and can be used to relieve the overload condition. The "Rotation" function also will continue to operate.

CONTROL PRIORITY SYSTEM

The design intent of the electrcal and hydraulic system is such that some functions can be operated simultaneously, while others are meant to be operated individually. To summarize the control system see the explanations below.

- Winch up takes priority over all functions.
- Winch Down can be operated with any other single function.
- Hydraulic functions (Rotation Right, Rotation Left, Boom Up, Boom Down, Boom Out and Boom

In) are designed to function one at a time.

CABLE DRUM AND SHEAVE DIAMETERS

The drum on the ET18KX is 5-1/4" in diameter which is 18 times the 5/16" wire rope diameter as required by ANSI B30.15 Hydraulic Crane Standards. The cable sheaves are either 16 or 18 times the cable diameter which likewise conforms.

MISCELLANEOUS

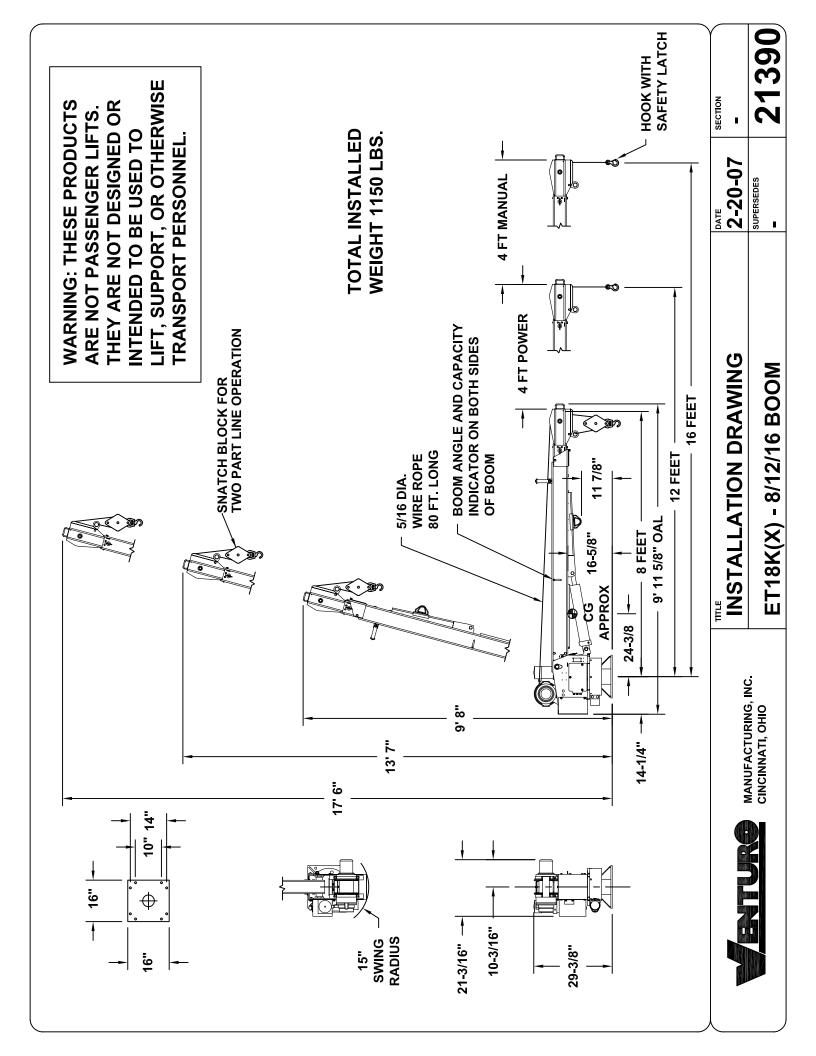
A. CAPACITY INDICATOR

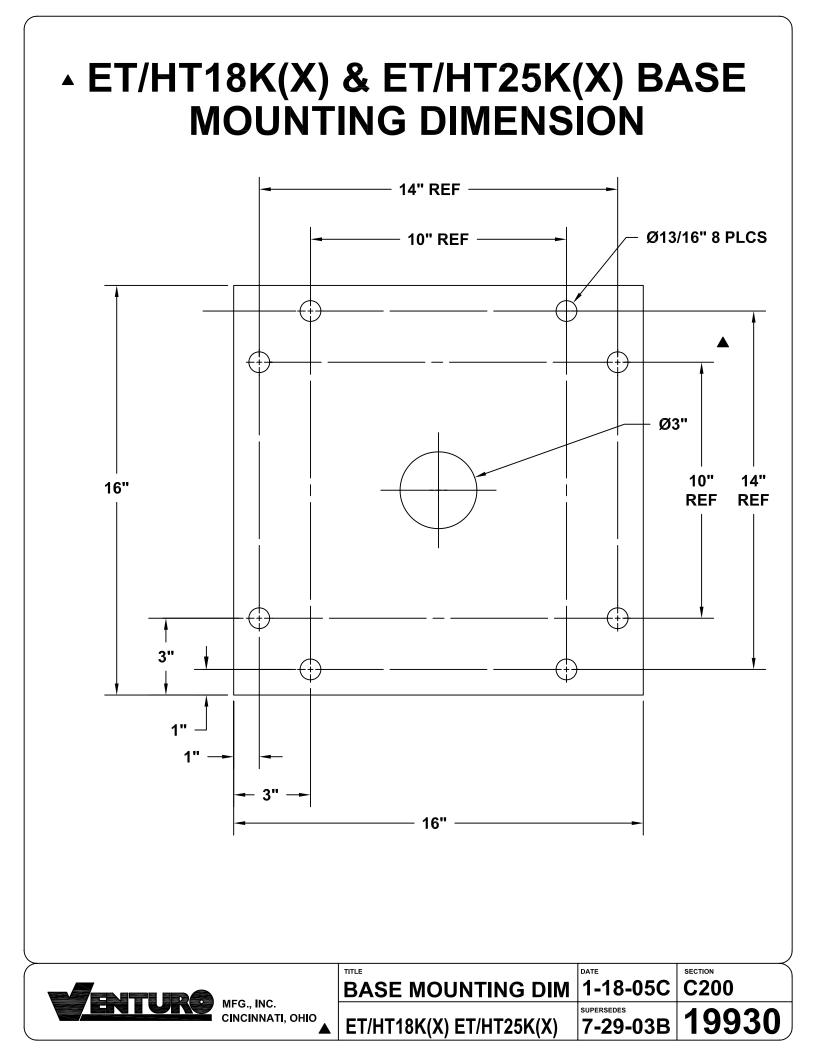
Select boom reach and angle allowable for load by using capacity indicator arrow and chart on either side of boom.

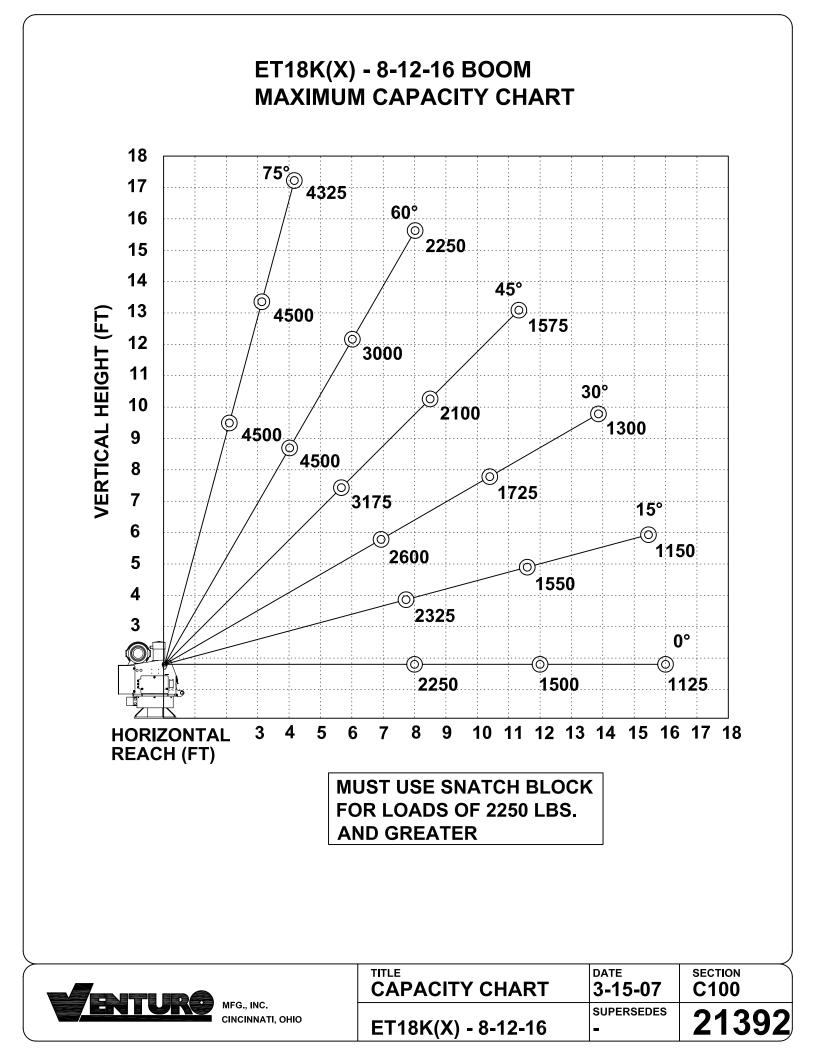
B. BATTERY HOOKUP

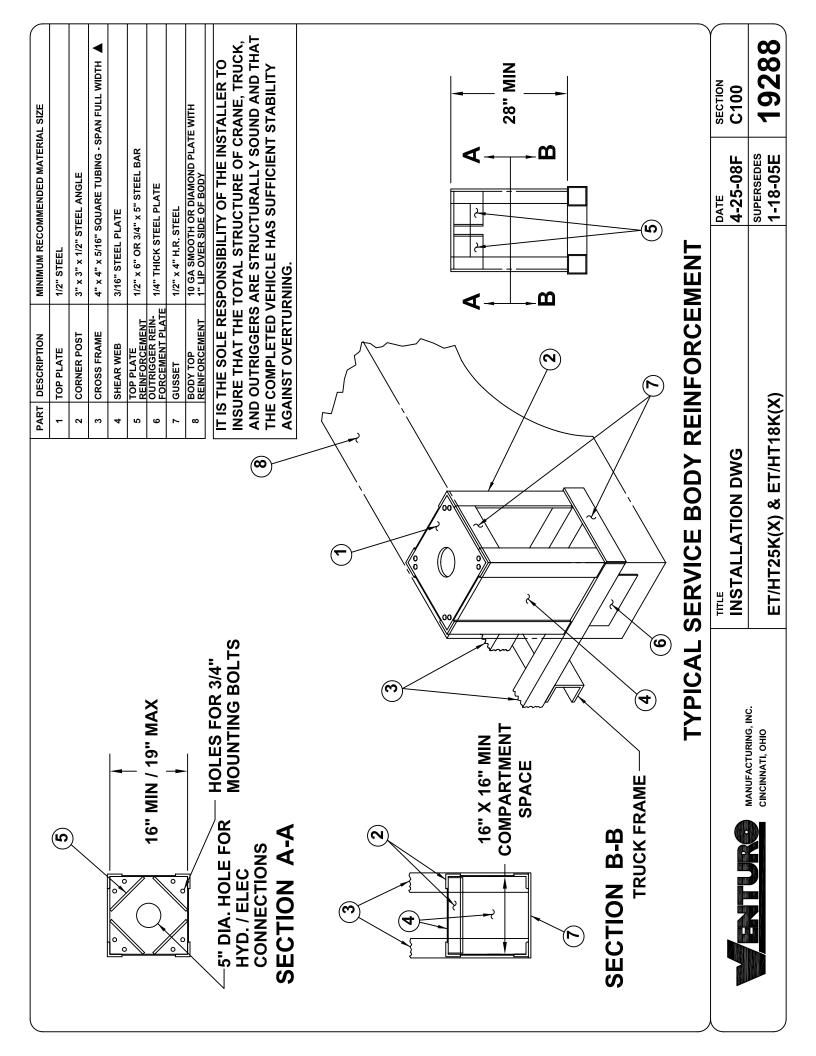
A parallel auxiliary battery should be installed near the crane as shown on Dwg. I24600 under "RECOMMENDED INSTALLATION". The parallel auxiliary battery minimum rating should be 450 Cold Cranking Amps (at 0° F) and 100 reserve capacity, or 78 plates and 70 amp hours.

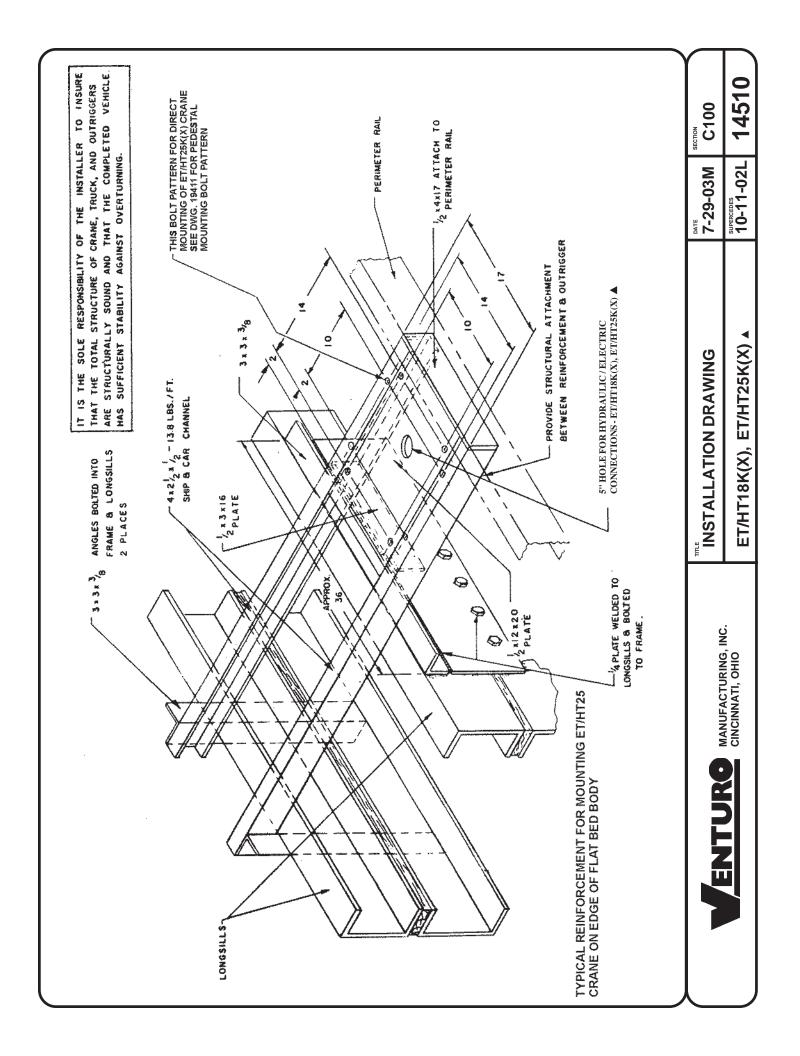
		^{дате} 7-29-03	SECTION C120
ENTONO CINCINNATI, OHI	^o ET18KX-8/16	SUPERCEDES	21302











SAFETY



VEHICLE & CRANE MOUNTED ELECTRICAL HAZARD SIGN **APPLICATION & INFORMATION**

ET & HT CRANE SERIES



SIGN NO. 15393A DISPLAYS THE INTERNATIONAL SYMBOL FOR ELECTRICITY AND WARNS OF DANGER FROM AN ELECTRICALLY CHARGED VEHICLE, CRANE, OR LOAD. FOUR ARE RECOMMENDED (ONE FOR EACH SIDE AND ONE FOR EACH END OF VEHICLE) TO BE APPLIED IN LOCATIONS WHICH ARE READILY VISIBLE TO GROUND PERSONNEL.



SIGN NO. 15401 PROVIDES ADDITIONAL WARNING OF LEGAL REQUIREMENTS WHEN OPERATING NEAR HIGH VOLTAGE LINES. THIS SIGN IS PLACED ON THE CONTROL PENDANT SIDE OF BOOM.

REQUIRED MINIMUM CLEARANCES REFERRED TO ON SIGN NO. 15401

REQUIRED CLEARANCES FROM OVERHEAD HIGH-VOLTAGE LINES

NOMINAL VOLTAG (PHASE TO PHASE	
0 - 50	10
over 50 - 200	15
over 200 - 350	20
over 350 - 500	25
over 500 - 750	35
over 750 - 1000	45

REQUIRED CLEARANCES FROM ENERGIZED HIGH-VOLTAGE CONDUCTORS (WHILE IN TRANSIT)

NOMINAL VOLTAGE (kV)	MINIMUM REQUIRED
(PHASE TO PHASE)	CLEARANCE (FEET) *
0 - 0.75	4
over 0.75 - 50	6
over 50 - 345	10
over 345 - 750	16
over 750 - 1000	20

* NOTE: ENVIRONMENTAL CONDITIONS SUCH AS FOG, SMOKE, OR PRECIPITATION MAY REQUIRE **INCREASED CLEARANCES**



ET & HT CRANE SERIES

^{дате} 5-15-02Н	C150	
supercedes 5-13-97G	15394	

DATE

CRANE SAFETY AND HAZARDS

ETCRANES 🔺

CAUTIONS

- 1. INSPECT VEHICLE AND CRANE, INCLUDING OPERATION, PRIOR TO USE DAILY.
- 2. DO NOT USE THIS EQUIPMENT EXCEPT ON SOLID, LEVEL SURFACE WITH CRANE MOUNTED ON FACTORY-RECOMMENDED TRUCK.
- 3. BEFORE OPERATING THE CRANE, REFER TO MAXIMUM LOAD (CAPACITY) CHART ON CRANE FOR OPERATING (LOAD) LIMITATIONS.
- 4. DO NOT OPERATE, WALK, OR STAND BENEATH BOOM OR A SUSPENDED LOAD.
- 5. ATTACH PENDANT CORD SUPPORT SNAP TO ATTACHMENT POINT BEFORE PLUGGING IN PENDANT, IF SO EQUIPPED.
- 6. UNPLUG PENDANT AND SHUT OFF MASTER DISCONNECT SWITCH WHEN CRANE NOT IN USE.
- 7. FOR TRAVEL, BOOM MUST BE IN STOWED POSITION.

DANGER

- THIS CRANE IS NOT A PASSENGER LIFT
- IT IS NOT DESIGNED OR INTENDED TO BE USED TO LIFT, SUPPORT, OR OTHERWISE TRANSPORT PERSONNEL.

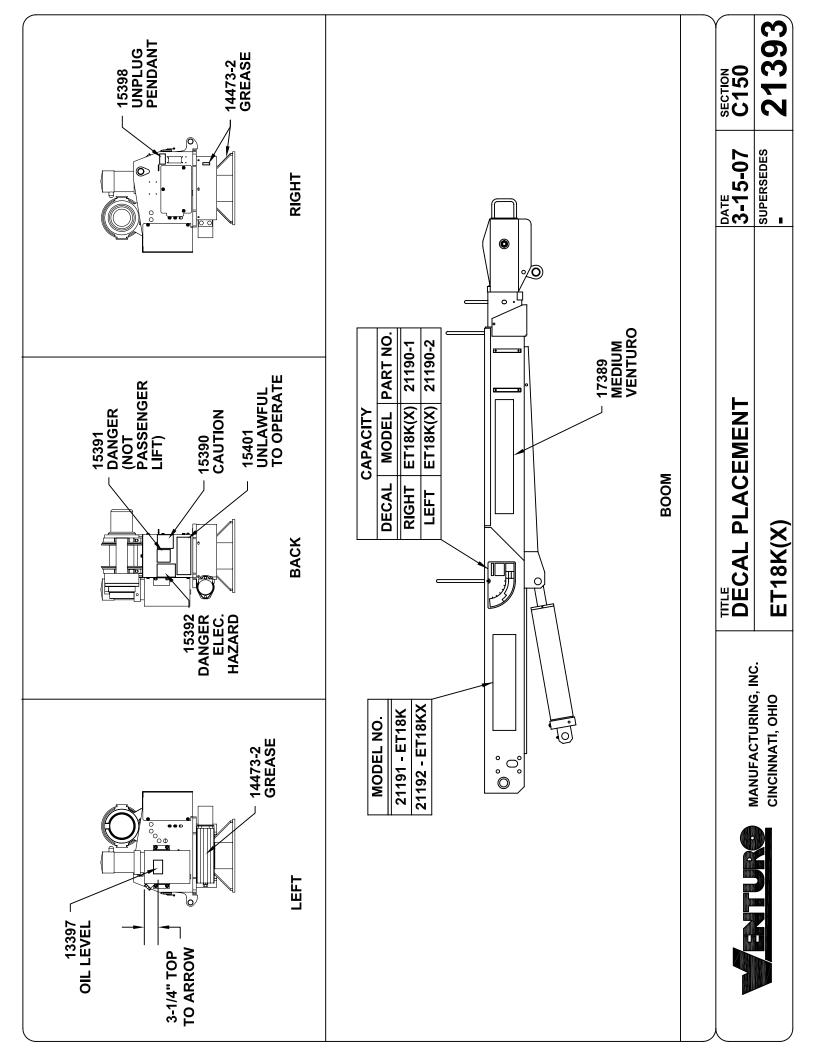
YOU MUST NOT OPERATE THIS CRANE UNLESS

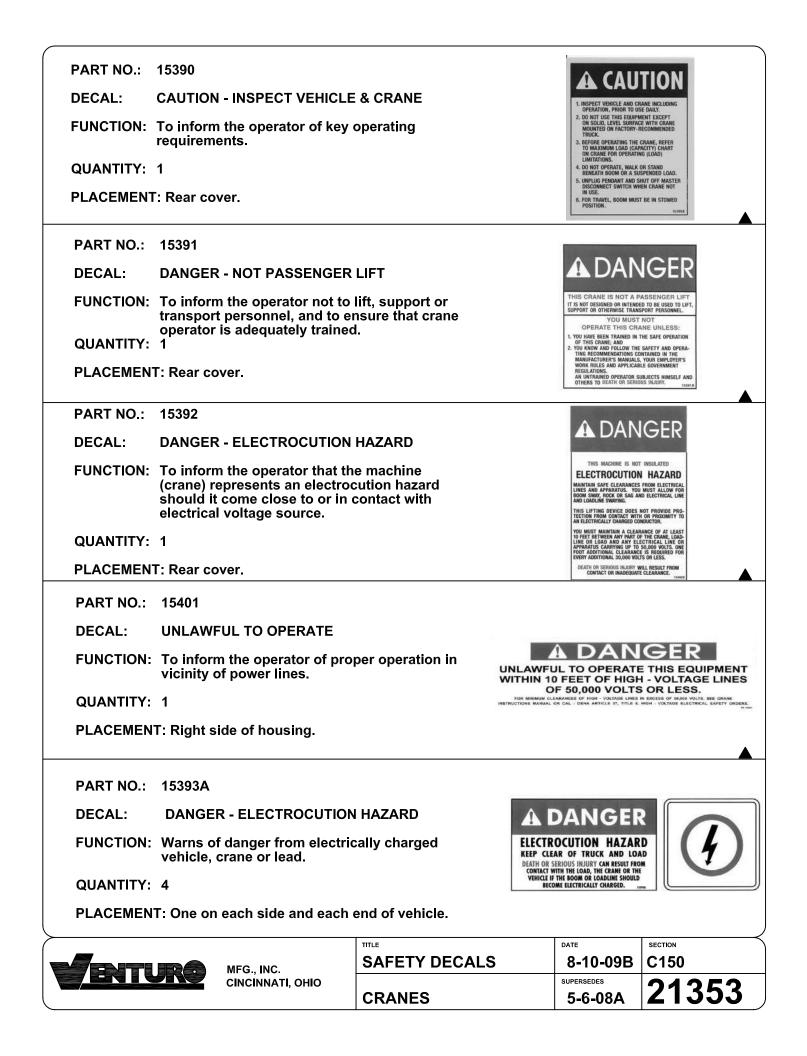
- 1. YOU HAVE BEEN TRAINED IN THE SAFE OPERATION OF THIS CRANE AND
- 2. YOU KNOW AND FOLLOW THE SAFETY AND OPERATING RECOMMENDATIONS CONTAINED IN THE MANUFACTURER'S MANUALS, YOUR EMPLOYER'S WORK RULES, AND APPLICABLE GOVERNMENT REGULATIONS. AN UNTRAINED OPERATOR SUBJECTS HIMSELF AND OTHERS TO DEATH OR SERIOUS INJURY.

ELECTROCUTION HAZARD

- THIS MACHINE IS NOT INSULATED.
- MAINTAIN SAFE CLEARANCES FROM ELECTRICAL LINES AND APPARATUS.
- YOU MUST ALLOW FOR BOOM SWAY, ROCK OR SAG, AND ELECTRICAL LINE AND LOADLINE SWAYING.
- THIS LIFTING DEVICE DOES NOT PROVIDE PROTECTION FROM CONTACT WITH OR PROXIMITY TO AN ELECTRICALLY CHARGED CONDUCTOR.
- YOU MUST MAINTAIN A CLEARANCE OF AT LEAST 10 FEET BETWEEN ANY PART OF THE CRANE, LOADLINE, OR LOAD, AND ANY ELECTRICAL LINE OR APPARATUS CARRYING UP TO 50,000 VOLTS. ADDITIONAL CLEARANCE IS REQUIRED FOR VOLTAGES IN EXCESS OF 50,000 VOLTS. REFER TO DRAWING 15394 FOR ADDITIONAL INFORMATION.
- **DEATH OR SERIOUS INJURY** WILL RESULT FROM CONTACT OR INADEQUATE CLEARANCE.

VENTURO	MFG., INC.		^{date} 4-18-08H	SECTION C150
	CINCINNATI, OHIO	▲ ELECTRIC CRANES	SUPERCEDES	850711





PART NO.: 15393A

DECAL: **DANGER - ELECTROCUTION HAZARD**

FUNCTION: Warns of danger from electrically charged vehicle, crane or lead.

QUANTITY: 4

PLACEMENT: One on each side and each end of vehicle.

PART NO.: 15513

- DECAL: **MASTER DISCONNECT SWITCH**
- FUNCTION: To inform the operator of location and operation of master disconnect switch.

QUANTITY: 1

PLACEMENT: On master disconnect switch bracket.






TITLE

DATE
8-10-09A
SUPERSEDES
4-26-06

SECTION

C150

21384





A DANGER

ELECTROCUTION HAZARD KEEP CLEAR OF TRUCK AND LOAD

DEATH OR SERIOUS INJURY CAN RESULT FROM CONTACT WITH THE LOAD, THE CRANE OR THE VEHICLE IF THE BOOM OR LOADLINE SHOULD BECOME ELECTRICALLY CHARGED.

PART NO.: 14473-2			
DECAL: GREASE			OF I
FUNCTION: To show the operator where t	o apply grease.	GREA	SE
QUANTITY: Varies			
PLACEMENT: Near grease fittings.			
PART NO.: 13397		ILL WITH BOOM	A DOWN
DECAL: OIL LEVEL		OIL LEVE	
FUNCTION: To inform the operator of prop maintain.	per oil level to u	SE AUTOMATIC TRANSMI	ISSION FLUID
QUANTITY: 1			#13397
PLACEMENT: Side of hydraulic power unit			
PART NO.: 15398			
DECAL: UNPLUG REMOTE CONTROL		UNPLU	JG
FUNCTION: To inform the operator to unp control when not in use.	lug remote	REMOTE CON PENDANT W NOT IN US	HEN
QUANTITY: 1			#15398
PLACEMENT: Near pendant socket.			
		DATE 8-10-09B	section C150
ENTURO [®] MFG., INC. CINCINNATI, OHIO	ET CRANES	SUPERSEDES 5-6-08A	21354

PART ND.: 21190-1 & 21190-2 (OPPOSITE)

DECAL: CRANE CAPACITY

FUNCTION: To show the operator the operating capacities of crane.

QUANTITY: 1 each

PLACEMENT: One on each side of boom.

PART ND.: 21191

DECAL: MODEL NUMBER (ET18K)

FUNCTION: To show the model of the crane.

QUANTITY: 2

PLACEMENT: One on each side of boom.

PART ND.: 21192


DECAL: MODEL NUMBER (ET18KX)

FUNCTION: To show the model of the crane.

QUANTITY: 2

PLACEMENT: One on each side of boom.

ENTURO	MFG., INC. CINCINNATI, OHIO	MODEL & CAPACITY DECALS	DATE 9-6-05 SUPERSEDES	C150
	,,	ET18K(X)	-	21356



ET 1 8 K

21190-1

ET/HT18K(X) 8-12-16 FT. BOOM

NOTE USE NATCH BLOC



INSTALLATION



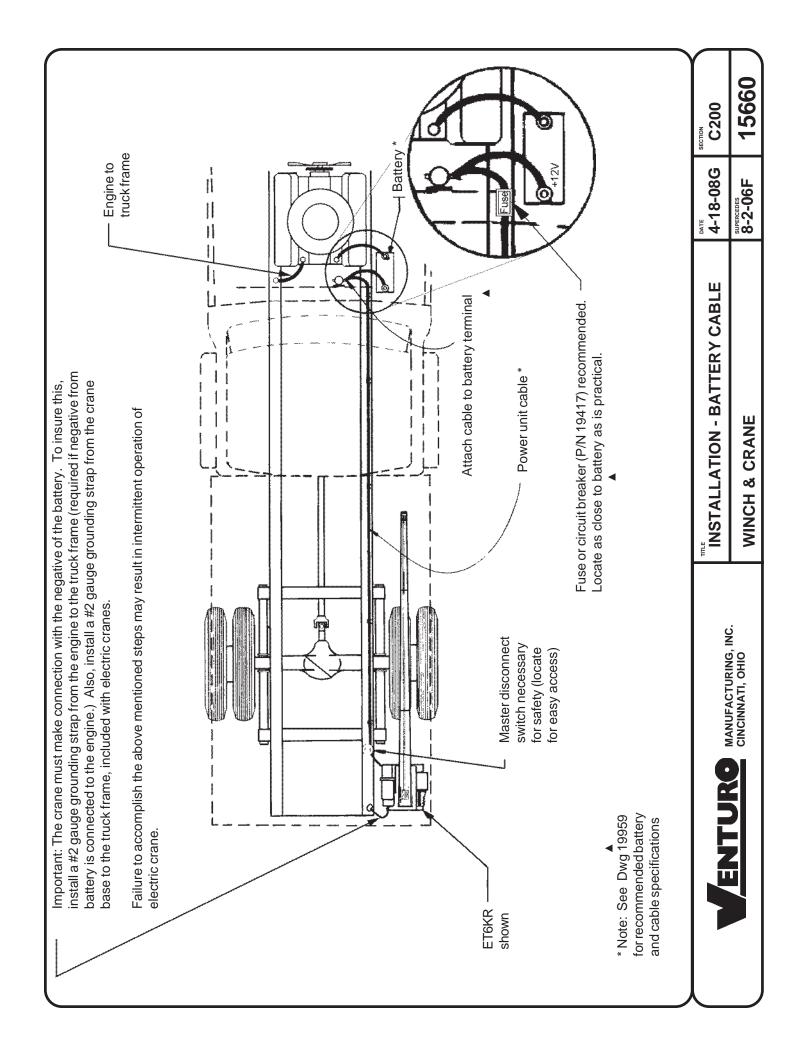
IMPORTANT

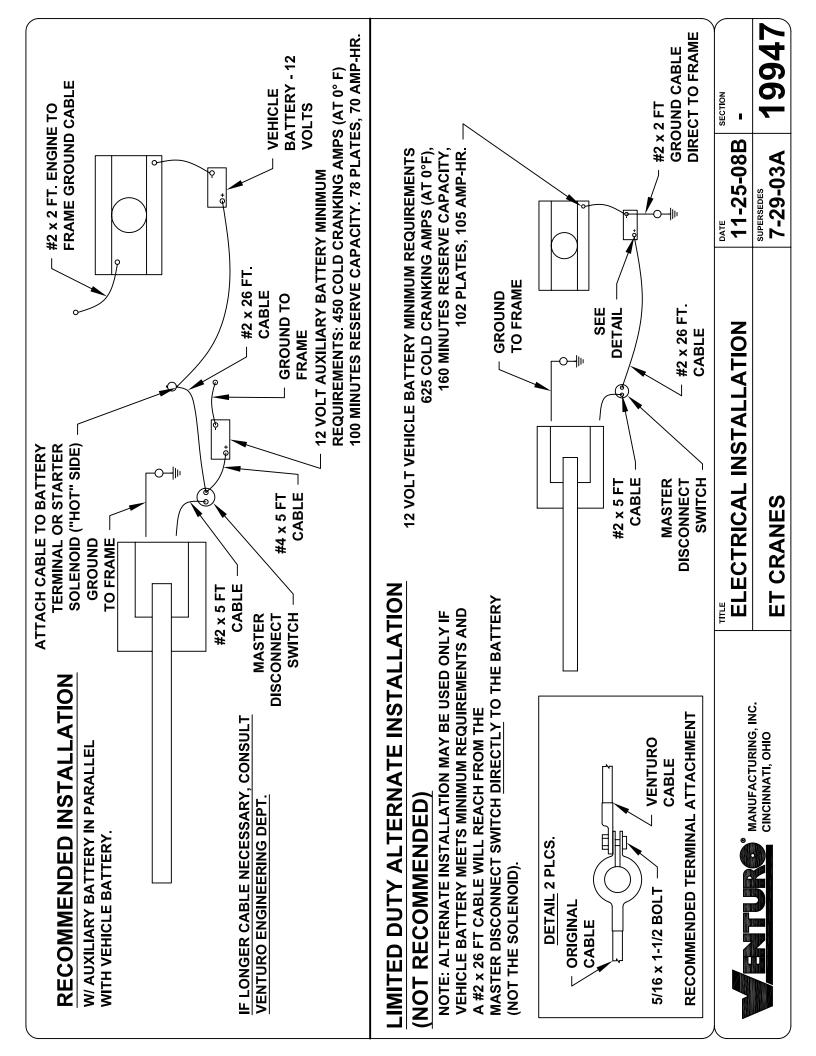
ADEQUATE WIRING IMPERATIVE FOR PROPER OPERATION

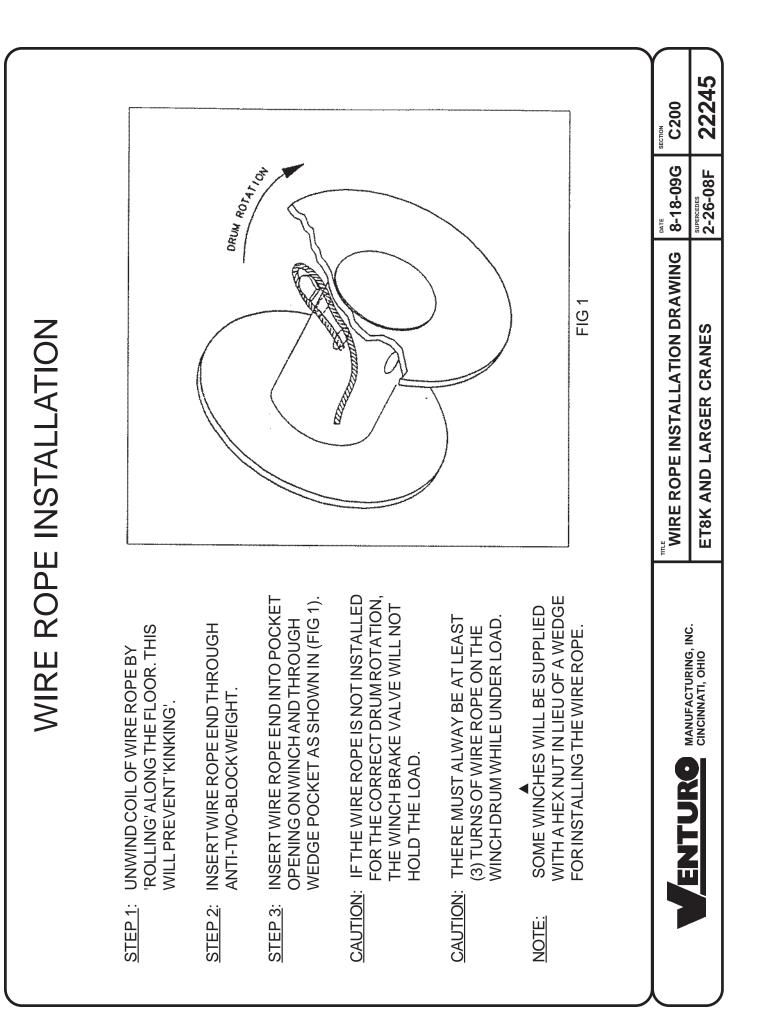
- 1. PROPER GROUND PATH SEE DWG 15660
- 2. CURRENT DRAW IS SEVERAL HUNDRED AMPERES -ADEQUATE WIRE SIZE AND BATTERY CAPACITY IS ABSOLUTELY ESSENTIAL (SEE CHART BELOW.)

MINIMUM WIRE GAUGE AND BATTERY SIZE

MODEL	TOTAL LENGTH OF CABLE (FT)*								12 VOLT BATTER	RYREQUIREMENTS
	0-20	21-25	26-30	31-40	41-50	51-60	61-70	71-80	CCA (A)**	RC (MIN)***
CE6K CT2000 CT2003/4/5 DT7K	#4	#4	#2	#2	#1	#0	#0	#00	350	100
ET8K ET8KX ET12K ET12KX	#2 #2 #1 #0 #00 NOTRECOMMENDED 450 100					100				
ET18K ET18KX ET25K ET25KX ET30KX ET36KX ▲	ET18KX ET25K ET25KX ET30KX									
* INCLUDES GROUND	CABLE									
** CCA=COLD CRANKI THE CCA RATING IS			THE ABILI	TY OF TH	IE BATTER	RY TO DEI	LIVER A <u>H</u>	IIGH CUR	<u>RENT</u> FOR A SHOP	RT PERIOD OF TIME.
*** RC=RESERVE CAPA THE RC RATING IS A						ITERY CA	N SUPPL	Y A GIVEI	N CURRENT WITH	OUT RECHARGING.
VENT						& BA	TTERY	,	2-9-09D	section C200
		CIN	G., INC. ICINNATI,	оню	ELECT	RIC C	RANE	S	supercedes 11-24-08C	19959







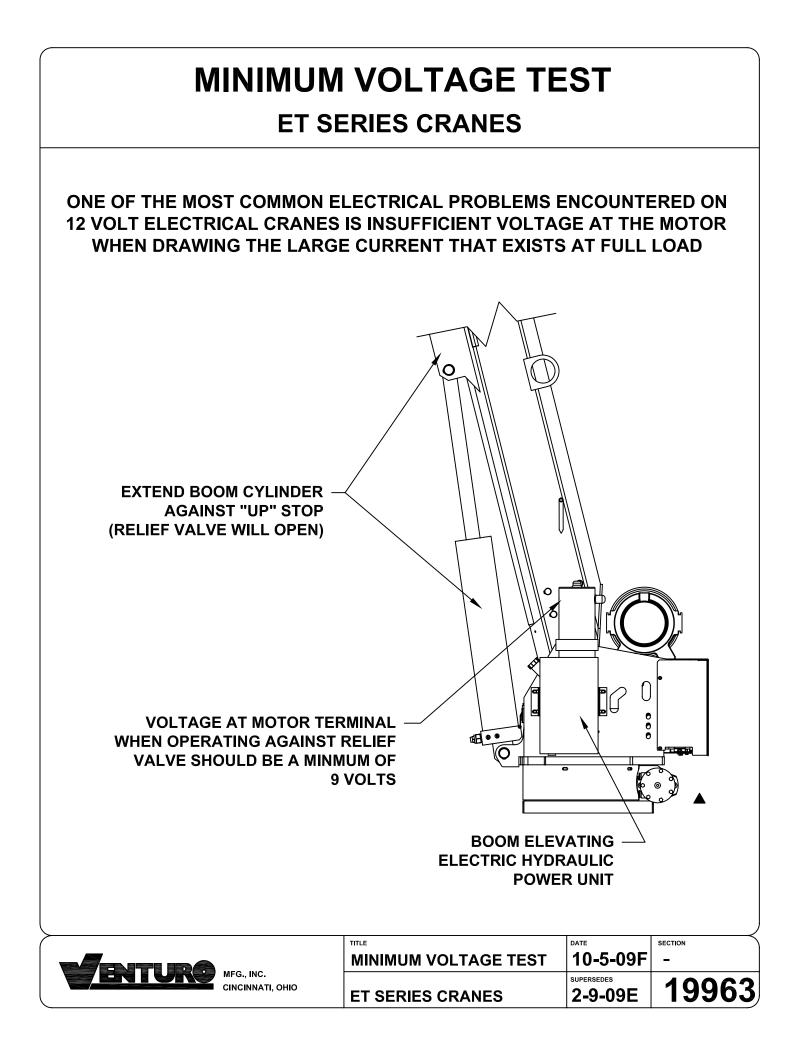
MAINTENANCE

&

SERVICE

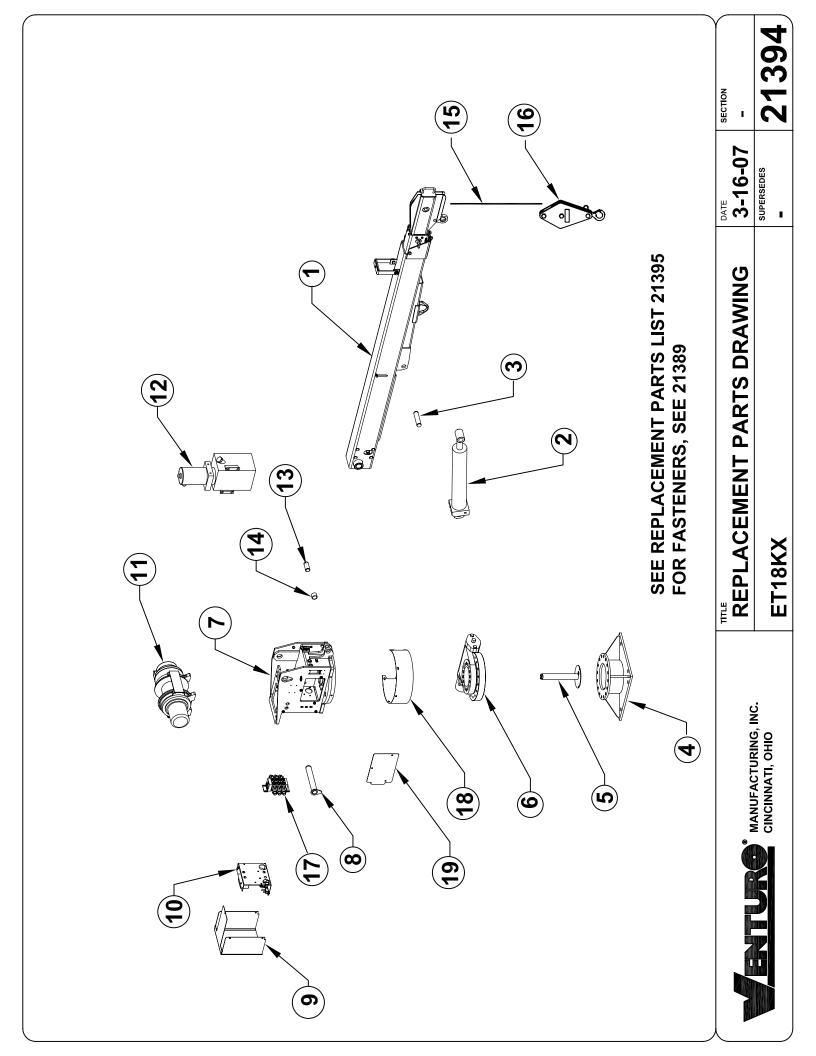


L OR LIGH	Service Interval	Time of Truck Service		Time of Truck Service	DATE SECTION 5-7-08D - SUPERSEDES 21306 7-27-06C 21306
A A A A A A A A A A A A A A	Note	Use Lithium Based Grease $\hat{\Delta}$ To align hole w/ fitting, line up grease decals on lower cover and base gusset.	Use Dextron ATF for Use ISO Viscosity Ambient Grade 68 or Equivalent Temperatures for Ambient Between -22° F and Temperatures Between 30° F	Remove Cover & Use Chassis Grease Rope should be free of kinks and fraying	LUBRICATION & MAINTENANCE CHART ET8K(X) - ET12K(X) - ET18K(X)
	tion	A Grease fitting With Pressure Grease Gun	B Fill Oil Reservoir to Oil Level with Boom Down and Boom In. ▲	C Lubricate Gear Teeth D Check Wire Rope and Hook	MANUFACTURING, INC. CINCINNATI, OHIO ET8K



PARTS

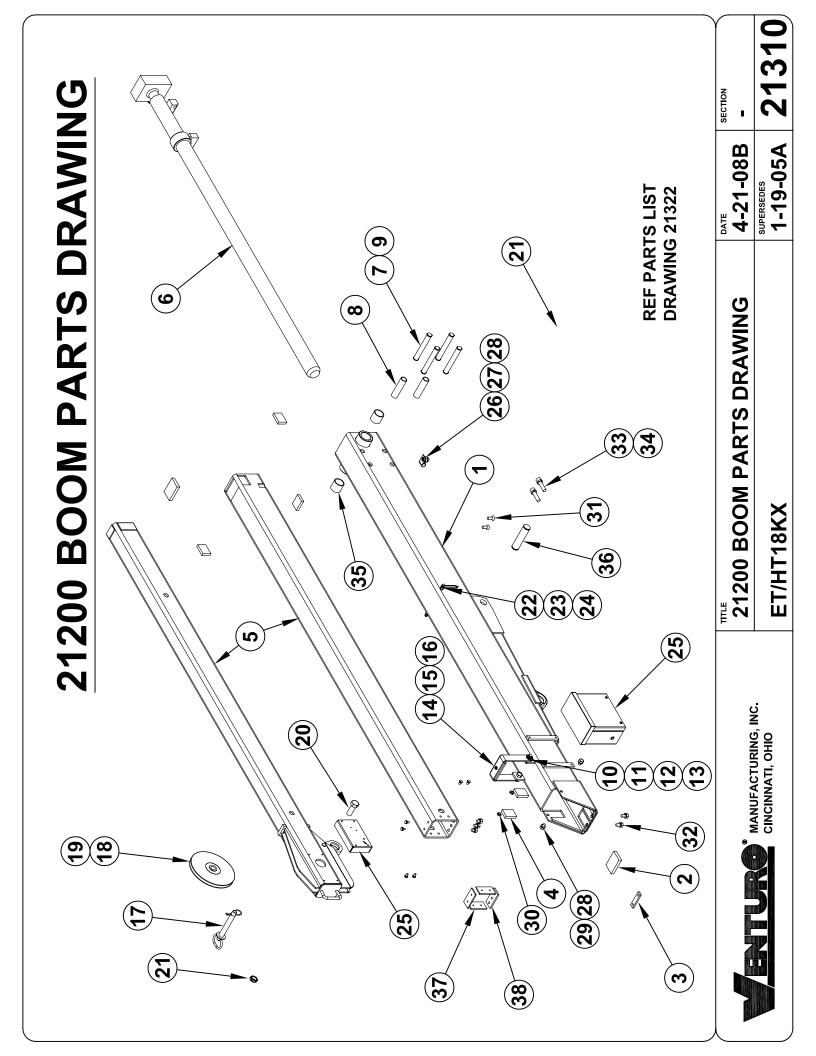




DESCI	DESCRIPTION	ITEM #	PART #	DESCRIPTION		$\left[\right]$
FINAL BOOM ASSEMBLY - ET18KX ELEVATIONCYLINDER BOOM PIVOT PIN BASE WELDED ASSEMBLY SWIVEL PIGTAIL CANDLESTICK ASSEMBLY SWIVEL PIGTAIL CANDLESTICK ASSEMBLY ROTATION DRIVE SYSTEM HOUSING WELDED ASSEMBLY PIVOT PIN - MAIN BOOM PIVOT REAR COVER ASSEMLBY ELECTRICAL COMPONENT ASSEMBLY	8KX K ASSEMBLY SEMBLY					
ELECTRICWINCH HYDRAULIC POWER UNIT ASSEMBLY PIVOT PIN-ELEVATION CYLINDER BASE POLY BEARING-ELEVATION CYLINDER BASE WIRE ROPE ASSEMBLY - 5/16" X 80 FT (8/16 F WIRE ROPE ASSEMBLY - 5/16" X 80 FT (8/16 F SWIVEL SNATCH BLOCK ASSEMBLY VALVE BLOCK LOWER COVER HOUSING SIDE COVER	//BLY ERBASE LINDERBASE (80 FT (8/16 FT BOOM) 1BLY					
REPLACEMENT PARTS DWG REF 21	F 21394					
			PARTS	LIST	™E 3-20-09A	section
CINCINNATI, OHIO		ET18KX			SUPERCEDES 3-16-07	21395

FASTENER LIST FOR ET18KX

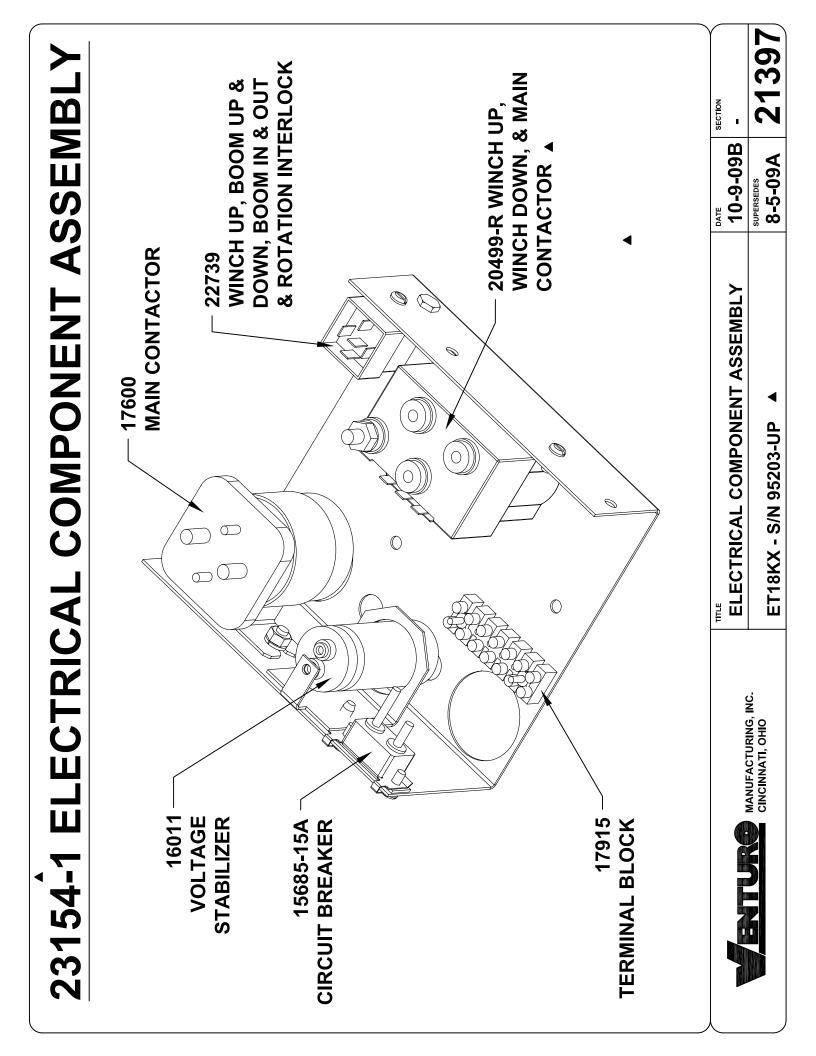
PART NUMBER DESCRIPTION OTY LOCATION/FUNCTION IHH-BG30118983 HEX HEAD CAP SCREW 5/16-18X 58° LG 1 GROUND STRAPON CANDESTICK ILWSH-002-STAR HEX TEAR LOCK WASHER - 5/10° 3 GROUND STRAPON CANDESTICK IHH-BG3011300 HEX HEAD CAP SCREW 5/114-20 3 CANDESTICATION BASE IHH-BG3011300 HEX HEAD CAP SCREW 5/114-20 16 LOWER BASE TO RING ILWSH-005-STAR EXT STAR LOCK WASHER - 5/8° 14 UPPERHOUSING TORING ILWSH-005-STAR EXT STAR LOCK WASHER - 5/8° 14 UPPERHOUSING TORING ILWSH-005-STAR EXT STAR LOCK WASHER - 5/8° 14 UPPERHOUSING TORING ILWSH-005-STAR IEX HEAD CAP SCREW 5/114-20 X 3/45° 14 UPPERHOUSING TORING ILWSH-005-STAR HEX HEAD CAP SCREW 1/14-20 X 3/45° 1 GROUNDONHOUSING IHH-0503118075-F HEX HEAD CAP SCREW 1/14-20 X 3/45° 1 GROUNDONHOUSING IHH-050320005-F HEX HEAD CAP SCREW 1/14-20 X 3/45° 1 GROUNDONHOUSING IHH-050320005-F HEX HEAD CAP SCREW 1/14-20 X 3/45° 1 GROUNDONHOUSING IHH-050320005-F			`				
UWSH-031-STAR EXT STAR LOCK WASHER - Streft 1 GROUND STRAPONCANDLESTICK UWSH-032-STAR EXT STAR LOCK WASHER - 144 3 CANDLESTICK TOBASE UWSH-032-STAR EXT STAR LOCK WASHER - 144 3 CANDLESTICK TOBASE UWSH-032-STAR EXT STAR LOCK WASHER - 582 16 LOWER BASE TORING UWSH-032-STAR EXT STAR LOCK WASHER - 582 14 UWSH-032-STAR UWSH-033-STAR EXT STAR LOCK WASHER - 582 14 UWSH-032-STAR UWSH-033-STAR EXT STAR LOCK WASHER - 582 14 UWSH-032-STAR UWSH-033-STAR EXT STAR LOCK WASHER - 582 14 UWSH-032-STAR UWSH-033-STAR EXT STAR LOCK WASHER - 142 3377 14 UWSH-032-STAR UWSH-033-STAR HEXT STAR LOCK WASHER - 142 3377 14 UWSH-032-STAR UWSH-032-STAR HEXT STAR LOCK WASHER - 142 3475 15 GROUNDON-0HOUSING UWSH-032-STAR HEXT STAR LOCK WASHER - 142 3777 15 GROUNDON-0HOUSING UWSH-032-STAR HEXT STAR LOCK P SCREW - 1420 X 347 1 CAREADTR-DUC TOPPOSTINSWTCH <	PART NUMBER	DESCRIPTION	Q	ТΥ	LOCATION/FUNCTI	NC	
IHCS0252003 HEX HEAD CAP SCREW 1/4-20 X 56° 3 CANDLESTICK TO BASE ILWSH-003 STAR HEX HEAD CAP SCREW 98:11 X2" 16 LOWERBASE TORING ILWSH-003 STAR HEX HEAD CAP SCREW 98:11 X2" 16 LOWERBASE TORING ILWSH-003 STAR HEX TSTAL LOCK WASHER - 50° 14 UVERBASE TORING ILWSH-003 STAR HEX TSTAL LOCK WASHER - 50° 14 UVERBASE TORING ILWSH-003 STAR HEX TSTAL LOCK WASHER - 50° 14 HYDERBASE TORING ILWSH-003 STAR HEX NUT -381-6 4 HYDERBASE TORING ILWSH-003 LOCK WASHER - 50° 14 HYDERBASE TORING 4 HHUGSUS20075 HEX HEAD CAP SCREW - 14-20 X 34" 4 HYDERALLCPOWERINIT HHUGSUS20075 HEX HEAD CAP SCREW - 14-20 X 34" ST 1 GROUNDOMHOUSING HHUGSUS20075 HEX HEAD CAP SCREW - 14-20 X 34" ST 1 GROUNDOMHOUSING HHUGSUS20075 HEX HEAD CAP SCREW - 14-20 X 34" ST 1 GROUNDOMHOUSING HHUGSUS20075 HEX HEAD CAP SCREW - 14-20 X 34" ST 1 GROUNDOMHOUSING HHUGSUS20075 HEX HEAD CAP SCREW - 14-20 X 34" ST	!HHCS03118063				GROUND STRAPON	CANDLESTICK	
LIWSH-025-5TAR EXT STAR LOCK WASHER-14/4" CANCESTORNO LIWSH-025-5TAR EXT STAR LOCK WASHER-16/2" 1 LOWERASETORNO LIWSH-026 EXT STAR LOCK WASHER-16/2" 1 LOWERASETORNO HINGS0252007 FLAND-7/850 1 LOWERASETORNO 1 HINGS0252007 FLAND-7/850 1 GROUNDONHOUSING 1 HINGS0252007 FLAND CAP SCREW-14/20 X1/2" ST 1 GROUNDONHOUSING 1 HINGS0252007 FLAND CAP SCREW-14/20 X1/2" ST 1 GROUNDONHOUSING 1 1 HINGS0252007 FLAND CAP SCREW-14/20 X1/2" ST 1 GROUNDONHOUSING 1 1 HINGS0252007 FLEX HEAD CAP SCREW-14/20 X1/2" ST 1 GROUNDONHOUSING 1 1 1 1 <td></td> <td></td> <td></td> <td></td> <td></td> <td></td> <td></td>							
IH-ICS00311200 HEX.HEAD.CAP SCREW 58-11 X2" 16 LOWERAGES TORING IH-ICS00311300 HEX.HEAD.CAP SCREW 58-11 X3" 14 UPPERHOUSING TORING ILWSH-035 TOR HEX.HEAD.CAP SCREW 58-11 X3" 14 UPPERHOUSING TORING ILWSH-035 TOR ILCX.WASHER - 38" 14 UPPERHOUSING TORING IHWIT-03010 HEX.HEAD.CAP SCREW 114-20 X34" 4 HYDRALLICPOWERUMT IHWIT-03010 HEX.HEAD.CAP SCREW - 114-20 X34" 4 HYDRALLICPOWERUMT IHWIT-03010 HEX.HEAD.CAP SCREW - 114-20 X34" 4 HYDRALUCPOWERUMT IHWIT-03010 HEX.HEAD.CAP SCREW - 114-20 X34" 4 HYDRALUCPOWERUMT IHWIT-030200000 HEX.HEAD.CAP SCREW - 116-20 X34" ST 2 GROUND ONHOUSING IHWIS0030030 PHILLIPSHEAD.MACH SCREW - 132-20 X34" ST 1 PENDANTPLUG IHWIS004126 PHILLIPSHEAD MACH SCREW - 142-20 X34" ST 1 PENDANTPLUG IHWIS00200000 PHILLPSHEAD MACH SCREW - 142-20 X34" ST 1 PENDANTPLUG IHWIS02000000 HEX.HEAD.CAP SCREW - 142-20 X34" ST 1 TOPPOSITIONSWITCH IHWIS020000000 HEX.HEAD							
LINSH-063-STAR EXT STAR LOCK WASHER - Set Intermediation LOWER BASE TORING LWSH-063-STAR EXT STAR LOCK WASHER - Set 14 UPPERHOUSING TORING LWSH-063-STAR EXT STAR LOCK WASHER - Set 4 HYDRALLICPOWERUNT HMUT-03016 HEX NUT. 38-16 4 HYDRALLICPOWERUNT HMCS0220075 FLANGE NUT - 14-20 X34*51 4 HYDRALLICPOWERUNT HMCS0220075 FLANGE NUT - 14-20 K34*51 1 GROWNO HYDRING HMCS0220057 FLEXEND CAP SCREW - 14-20 X34*51 1 GROWNO HYDRING 1 HMCS0220058 FLEXEND CAP SCREW - 14-20 X34*51 1 GROWNO HYDRING 1 HMCS0220058 FLEXEND CAP SCREW - 14-20 X34*51 1 GROWNO HYDRING 1 HMCS0220059 HEX HUT SHDAC CAP SCREW - 14-20 X34*51 1 GROWNO HYDRING 1 HMCS0220059 HEX HEAD CAP SCREW - 14-20 X34*114*2 1 DOPOSITIONSWITCH 2 1 LOKW SCR02125 HEX HEAD CAP SCREW - 14-20 X34*15 1 CABLECLAMP (PRESSURE SWITCH) 2 1 DOPOSITIONSWITCH <td< td=""><td></td><td></td><td></td><td></td><td></td><td>-</td><td></td></td<>						-	
HH-CS08311300 LWSH-033 HEX HEAD CAP SCREW (54.11 X 3' LOCK WASHER - 30' LOCK WASHER - 30' LOCK WASHER - 30' LOCK WASHER - 30' LOCK WASHER - 30' HH-CS02580075 HEX HEAD CAP SCREW (14.20 X 34' HH-CS02580075 HEX HEAD CAP SCREW (14.20 X 34' HH-CS02580075 HEX HEAD CAP SCREW - 14.20 X 14' HH-CS02580075 GROWNOWHOUSING HH-CS02580075 HH-CS02580075 HEX HEAD CAP SCREW - 14.20 X 14' HH-CS02580075 ICROWNOWHOUSING HH-CS02580075 ICROWNOWHOUSING HH-CS02580075 HH-CS02580075 HEX HEAD CAP SCREW - 10.24 X 11/4' HH-CS02580075 ICROWNOWHOUSING HH-CS02580075 ICROWNOWHOUSING HH-CS02580075 HH-CS02580075 HEX HEAD CAP SCREW - 10.24 X 11/4' HH-CS02520075 ICROWNOWHOUSING HH-CS02520075 ICROWNOWHOUSING HH-CS02520075 HH-CS02580075 HEX HEAD CAP SCREW - 14.20 X 36' SRWS-100 ICROWNOWHOUSING HH-CS02520075 ICROWNOWHOUSING HH-CS02520075 HH-CS02520075 HEX HEAD CAP SCREW - 14.20 X 36' SRWS-100 ICROWNOWHOUSING HH-CS02520075 ICROWNOWHOUSING HH-CS02520075 HH-CS02520075 HEX HEAD CAP SCREW - 14.20 X 36' HH-CS02520075 ICROWNOWHOUSING HH-CS02520075 ICROWNOWHOUSING HH-CS02520075 HH-CS02520075 HEX HEAD CAP SCREW - 14.20 X 36' HH-CS02520075 ICROWNOWHOUSING HH-CS02520075							
UNSH-038 LOCK WASHER - 38" 4 HYDRAULCPOWERUNIT HHRC3025200 HEXHED CAP SCREW 1/4/20 X34" 4 WALVE BLOCK HHRC3025200 HEXHED CAP SCREW 1/4/20 X34" 4 VALVE BLOCK HHRC3025200 HEXHED CAP SCREW 1/4/20 X34"ST 1 GROUNDONHOUSING HHRC302520075- HEXHED CAP SCREW - 1/4/20 X34"ST 1 GROUNDONHOUSING IDMS302003 LOCKWASHER - 48 GROUNDONHOUSING 1 GROUNDONHOUSING IDMS302003 LOCKWASHER - 48 GROUNDONHOUSING 1 FPENDANTPLIG IDMS302003 LOCKWASHER - 48 COCKWASHER - 48 1 TOPPOSITIONSWTCH IDWS40250003-F HEXHED CAP SCREW - 1/4/20 X58 ST 1 CABLE CLAW/PRESSURESWTCh) 1 IDWS40250003-F HEXHED CAP SCREW - 1/4/20 X34"ST 1 LOWER COVER 1 LOWER COVER HHRC302520003-F HEXHED CAP SCREW - 1/4/20 X34"ST 1 LOWER COVER 1 LOWER COVER HHRC302520005-F HEXHED CAP SCREW - 1/4/20 X34"ST 1 LOWER COVER 1 LOWER COVER HHRC302520005-F HEX							
HNUT-03816 HEX.NUT - 28-16 H HVDRAULIC-POWERUNT IHNC302520075 FLANGE NUT - 1/4-20 VALVE BLOCK GROUNDONHOUSING IHNC302520075 FLANGE NUT - 1/4-20 SAV4 51 GROUNDONHOUSING IHNC302520075 HEX HEAD CAP SCREW - 1/4-20 X 3/4" ST GROUNDONHOUSING GROUNDONHOUSING IHNC302520075 HEX HEAD CAP SCREW - 1/4-20 X 3/4" ST GROUNDONHOUSING ITOPPOSITIONSWTCH ILWSH-408 LOCKWASHER - 8/0 ITOPPOSITIONSWTCH ITOPPOSITIONSWTCH ITOPPOSITIONSWTCH INNT14/1024 HEX.NET #1622 AFE AND PROCEEW - 10/24 X 1-1/4" ITOPPOSITIONSWTCH ITOPPOSITIONSWTCH INNT14/1024 HEX.NET #1622 AFE AND PROCEMENT 1/4-20 X 3/4" ST IDOWER COVER IDOWER COVER INNT14/1024 HEX.NET #1622 X3/4" ST IDOWER COVER IDOWER COVER INNT14/1024 HEX.NET AND AP SCREW - 1/4-20 X 3/4" ST IDOWER COVER IDOWER COVER INNT14/1024 LOCK.WASHER - 1/4" IDOWER COVER IDOWER COVER IDOWER COVER INNT14/1024 LOCK.WASHER - 1/4" IDOWER COVER IDOWER COVER IDOWER COVER <	!LWSH-063-STAR	EXT STAR LOCK WASHER - 5/	8" 14	1	UPPER HOUSING TO	RING	
IPING202820075F HEXHEAD CAP SCREW 1/4/20 X 3/4* 4 VALVE BLOCK IHHC3025200 FLANGENUT 1/4/20 X 3/4*ST 1 GROUNDONHOUSING IHHC302520075F HEXHEAD CAP SCREW -1/4/20 X 3/4*ST 1 GROUNDONHOUSING IHHC302520075F HEXHEAD CAP SCREW -1/4/20 X 3/4*ST 1 GROUNDONHOUSING ILWISH408 LOCKWASHER +/8 GROUNDONHOUSING 1 ILWISH408 LOCKWASHER -/40 1 PENDANTFLUG 1 ILWISH408 LOCKWASHER -/40 1 TOPPOSITIONSWITCH 1 ILWISH400 LOCKWASHER -/40 1 TOPPOSITIONSWITCH 1 ILWISH402 LOCKWASHER -/40 1 TOPPOSITIONSWITCH 1 INNT-1024 HEXNIT-#10-24 LOWR COVER 1 CABLECLAMP(PRESSUREWTCH) INNT-02520 UNIVT -1/4/20 SUBENTCH 2 LOWR COVER 1 INNT-1024 HEXNIT-#10-24 LOWR COVER 1 CABLECLAMP(PRESSUREWTCH) 1 INNT-1024 HEXNIT-#10-24 LOWR COVER 1 LOWR COVER 1 1						-	
Introduction FLANCE NUT-1/4-20 IHHCS02520075-F HEX HEAD CAP SCREW -5/16-18 X 34'ST 2 GROUNDONHOUSING IHHCS02520075-F HEX HEAD CAP SCREW -14/-20 X 34'ST 2 GROUNDONHOUSING IHHCS02520075-F HEX HEAD CAP SCREW -14/-20 X 34'ST 1 PENDANTPLUG ILWSH-M08 LOCKWASHER - #8 1 PENDANTPLUG 1 ILWSH-M10 LOCK WASHER - #10 1 TOPPOSITIONSWITCH 1 ILWSH-M202 FILLIPS HEAD CAP SCREW - 10/-20 X 5/8 ST 1 CABLE CLAPM (PRESSURE SWITCH) 1 ILWSH-M202 HEX NDT - 11/-20 CAP SCREW - 11/-20 X 5/8 ST 1 CABLE CLAPM (PRESSURE SWITCH) 1 ILWSH-M202 HEX NDT - 11/-20 CAP SCREW - 11/-20 X 3/4'ST 1 LOWER COVER 1 IHWCS0250705 HOX WASHER - 14/- 1 LOWER COVER 1 LOWER COVER IHWCS0250705+F HEX HEAD CAP SCREW - 11/-20 X 3/4'ST 5 REAR COVER 1 LOWER COVER IHWCS0250705+F HEX HEAD CAP SCREW - 5/16-18 X 3/4'ST 5 REAR COVER 1 SODE COVER IHWCS02500005-F H						UNII	
HHCS032118075-F HEXHED CAP SCREW-1/4-20 X1*ST 1 GROUNDONHOUSING HHCS03250057-F HEXHED CAP SCREW-1/4-20 X1/2*ST 1 GROUNDONHOUSING ILWSH-#03 LOCKWASHER -#3 1 PENDANTFLUG IPMMS9021255 LOCKWASHER -#4 1 PENDANTFLUG IPMMS90212155 LOCKWASHER -#4 1 TOPPOSITIONSWTCH ILWSH-#1024 HEX HEAD CAP SCREW-10-24 X1-144' 2 TOPPOSITIONSWTCH INNUT-1024 HEX HEAD CAP SCREW-10-24 X5/8 ST 1 CABLE CLAMP (PRESSURE WTCH) INNUT-02520 U-NUT-1/4-20 1 TOPPOSITIONSWTCH INNUT-02520 U-NUT-1/4-20 1 CABLE CLAMP (PRESSURE WTCH) INNUT-02520 U-NUT-1/4-20 1 CABLE CLAMP (PRESSURE WTCH) INNUT-02520 U-NUT-1/4-20 1 CORECENTRE WTCH) INNUT-02520 U-NUT-1/4-20 1 CORECENTRE WTCH) INNUT-02520 U-NUT-1/4-20 SURGEWT 1 LOWER COVER INVSH-025 LOWER COVER 1 LOWER COVER 1 CORE LOBLE CLAMP INVSH-025 LOWER COVER 1 LOWER COVER 1 SURGEWER <td></td> <td></td> <td></td> <td></td> <td></td> <td></td> <td></td>							
IHICS02520075-F IEX HEAD CAP SCREW - 1/4-20 X3/4* ST 2 GROUNDONHOUSING IPHMS#032003 PHILLIPS HEAD MACH SCREW - #8-32X5/8* IPENDANTPLUG GROUNDONHOUSING IPMMS#024125 PHILLIPS HEAD CAP SCREW - 10-24 X 1:1/a* IPENDANTPLUG IPENDANTPLUG IPMS#1024125 PHILLIPS HEAD CAP SCREW - 10-24 X 1:1/a* IPENDANTPLUG IPENDANTPLUG INNG*100 ISAR RING - 1* IPENDANTPLUG IPPOPOSITIONSWITCH IHICS02520005-F IEX HEAD CAP SCREW - 1/4-20 X 5/8 ST ICABLE CLAMP (PRESSURE SWITCH) IBNG*100 ISAR RING - 1* IDVER COVER IDVER COVER IHICS02520005-F HEX HEAD CAP SCREW - 1/4-20 X 3/4* ST IDVER COVER IDVER COVER INHCS02520005-F HEX HEAD CAP SCREW - 1/4-20 X 3/4* ST IDVER COVER IDVER COVER IFWSH-025 FLAT WASHER - 1/4* IDVER COVER IDVER COVER IDVER COVER IFWSH-025 FLAT WASHER - 1/4* IDVER COVER REARCOVER IDVER COVER IFWSH-025 FLAT WASHER - 1/4* IDVER COVER IDVER COVER IDVER COVER IFWSH-025 FLAT WASHER - 1/4* IDVER COVER IDVE						IG	
IPHMS#0832083 PHILLIPS HEAD MACH SCREW: #8-32X 5/8" IPMDATFULG ILVSH-A88 ILVSH-A88 PHILLIPS HEAD CAP SCREW: 10-24 X 1:1/4" IPPOPOSITIONSWITCH ILVSH-410 LOCKWASHER: #10 IDC/WASHER: #10 IDC/WASHER: #10 IHVG50220063-F HEX HEAD CAP SCREW: 1/4-20 X 5/8 ST IDCPPOSITIONSWITCH IHVG5025200 SNAP RING - 1" CABLE CAMP (PRESENTERD PIN IJUNT - 140-24 IHVT - 140-24 IDVPPOSITIONSWITCH IHVG5025200 SNAP RING - 1" CABLE CAMP (PRESENTERD PIN IJUNT - 140-24 IDVT - 140-24 IDVPPOSITIONSWITCH IHVG502520075-F HEX HEAD CAP SCREW: 1/4-20 X 3/4" ST IDVER COVER IPVSH025 FLAT WASHER: 1/4" SIDE COVER IDVER COVER IPVSH025 FLAT WASHER: 1/4" SIDE COVER SIDE COVER IHHCS02520075-F HEX HEAD CAP SCREW: 1/4-20 X 3/4" ST SIDE COVER SIDE COVER IPVSH025 FLAT WASHER: 1/4" SIDE COVER SIDE COVER SIDE COVER IHHCS02520075-F HEX HEAD CAP SCREW: 1/4-20 X 3/4" ST SIDE COVER SIDE COVER SIDE COVER IBVSH04 SID SI							
ILVSI-#38 LOCKWASHER -#8 I PENDANTPLUE Name IPMOMTPLUE LOCKWASHER -#10 1 TOPPOSITIONSWITCH 1 TOPPOSITIONSWITCH IHULIPSI HEAD CAP SCREW - 1/4-20 X5/8 ST 1 CABLE CLAMP (PRESSURE SWITCH) 2 TOPPOSITIONSWITCH INUT-0250 U-NUT-1/4-20 S/8 ST 1 CABLE CLAMP (PRESSURE SWITCH) 2 IWING-000 SAAPRING -1 1/4-20 X3/4* ST 5 LOWER COVER 2 LOWER COVER IWING-025 U-NUT-1/4-20 X3/4* ST 5 LOWER COVER 2 LOWER COVER IWING-025 LOCK WASHER - 1/4' 5 LOWER COVER 2 CORDECIDER IWING-025 LOCK WASHER - 1/4' 5 LOWER COVER 2 CORDECIDER IWING-025 HEX HEAD CAP SCREW - 1/4-20 X3/4* ST 3 SIDECOVER CORDECIDER CORDECIDER IWING-025 HEX HEAD CAP SCREW - 1/4-20 X3/4* ST 3 SIDECOVER CORDECIDER CORDECIDER IWING-025 HEX HEAD CAP SCREW - 1/4-20 X3/4* ST 3 BOOM PIN (MAIN) SIDE COVER S						IG	
IPHMS#1024125 PHILLIPS HEAD CAP SCREW - 10-24 X 1-1/4" 2 TOPPOSITION SWITCH ILNGH-410 LOCK WASHER - #10 1 TOPPOSITION SWITCH IHH02-41024 HEX HEAD CAP SCREW - 1/4-20 X 5/8 ST 1 CABLECLAMP (PRESSURE SWITCH) IHH02-032500075 FILE X HEAD CAP SCREW - 1/4-20 X 3/4" ST 1 CABLECLAMP (PRESSURE SWITCH) ILNGH-102520 ILNGH-14-20 X 3/4" ST 1 LOWER COVER ILOWER COVER IHH02-02520 FLAT WASHER - 1/4" 6 LOWER COVER ILOWER COVER IHH02-025200050-F HEX HEAD CAP SCREW - 1/4-20 X 3/4" ST 1 LOWER COVER ILOWER COVER IHH02-025200050-F HEX HEAD CAP SCREW - 5/16-18 X 3/4" ST 1 SUBCOVER ILOWER COVER IHH02-02520050-F HEX HEAD CAP SCREW - 5/16-18 X 3/4" ST 1 SUBCOVER ILOWER COVER IHH02-02520050-F HEX HEAD CAP SCREW - 1/4-20 X 1/2" ST 1 BOOMPIN (MAIN) SUBCOVER IHH02-02520030-F HEX HEAD CAP SCREW - 5/16-18 X 3/4" ST 1 BOOMPIN (MAIN) SUBCOVER IHH02-02520030-F HEX HEAD CAP SCREW - 5/16-18 X 3/4" ST 1 BOOMPIN (MAIN) <td></td> <td></td> <td></td> <td></td> <td></td> <td></td> <td></td>							
ILWSH-#10 LOCK WASHER. #10 2 TOPPOSITIONSWITCH IHHUS-02820083-F HEX HEAD CAP SCREW-1/4-20 X.5/8 ST I CABLE CLAMP (PRESSURE SWITCH) ISNA-RING-1* ELEVATIONCYLINDERRODPIN I LOWER COVER IHHOS-02520075-F HEX HEAD CAP SCREW-1/4-20 X.3/4* 5 LOWER COVER IHHOS-02520075-F HEX HEAD CAP SCREW-1/4-20 X.3/4* 5 LOWER COVER IHHOS-02520075-F HEX HEAD CAP SCREW-1/4-20 X.3/4* 5 LOWER COVER IHHOS-02520075-F HEX HEAD CAP SCREW-1/4-20 X.3/4* 5 LOWER COVER IHHOS-02520075-F HEX HEAD CAP SCREW-1/4-20 X.3/4* 5 LOWER COVER IHHOS-02520075-F HEX HEAD CAP SCREW-1/4-20 X.3/4* 5 LOWER COVER ISRNG-133 1:30* SNAP RING 1 BOOMPIN(MAIN) 5							
IHNUT-11024 IEX INT-110-24 1 TOPPOSITIONSWITCH IHNUT-1102520013-F IEX HEAD CAP SCREW- 1/4-20 X 5/8 ST 1 CABLE CLAMP (PRESSURE SWITCH) UNUT-1202500 INUT-14-20 1 CABLE CLAMP (PRESSURE SWITCH) UNUT-1202500 INUT-14-20 1 CABLE CLAMP (PRESSURE SWITCH) UNUT-14-20 1 CABLE CLAMP (PRESSURE SWITCH) LOWER COVER IFWSH-025 IDCK WASHER - 1/4* 5 LOWER COVER IDVER COVER IHNC50250005-F HEX HEAD CAP SCREW - 1/4-20 X 3/4* ST 5 IDVER COVER IDVER COVER IHNC50250005-F HEX HEAD CAP SCREW - 1/4-20 X 3/4* ST 5 IDVER COVER IDVER COVER IHNC50250005-F HEX HEAD CAP SCREW - 5/16-18 X 3/4* ST 1 SUBCOVER SUBCOVER IHNC50250050-F HEX HEAD CAP SCREW - 1/4-20 X 1/2* ST 1 BOOMPIN (MAIN) SUBCOVER INFO:00000-F HEX HEAD CAP SCREW - 5/16-18 X 3/4* ST 1 BOOMPIN (MAIN) SUBCOVER INFO:0000-F HEX HEAD CAP SCREW - 5/16-18 X 3/4* ST 1 BOOMPIN (MAIN) SUBCOVER							
HHCS-0222003-F HEX HEAD CAP SCREW-1/4-20 X 5/8 ST 1 CABLE CLAMP (PRESSURE SWTCH) UNUT-02520 U-NUT-1/4-20 5 LOWER COVER 1 HHCS02520075 HEX HEAD CAP SCREW-1/4-20 X 3/4" ST 5 LOWER COVER IWUSH025 FLAT WASHER -1/4" 5 LOWER COVER IWUSS20005-F HEX HEAD CAP SCREW-1/4-20 X 3/4" ST 5 LOWER COVER IHHCS02520075-F HEX HEAD CAP SCREW-5/16-18 X 3/4" ST 5 LOWER COVER IHHCS0252005-F HEX HEAD CAP SCREW-5/16-18 X 3/4" ST 5 SDE COVER IHHCS0252005-F HEX HEAD CAP SCREW-5/16-18 X 3/4" ST 5 SDE COVER ISRNG-138 1-3/8" SNAP RING 1 BOOMPINI(MAIN)							
INNUT-02520 INAPT RING-1" 2 ELEVATION CVINDER RODPIN INNUT-02520 HEX HEAD CAP SCREW-1/4-20 X 3/4" 5 LOWER COVER INVERCOVER ILOVER NOVER 5 LOWER COVER INVERCOVER ILOVER NOVER 5 LOWER COVER INVERCOVER ILOVER NOVER 5 LOWER COVER INVERCOVER HEX HEAD CAP SCREW-1/4-20 X 3/4" ST 5 LOWER COVER INVERCOVER HEX HEAD CAP SCREW-1/4-20 X 3/4" ST 5 LOWER COVER INVERCOVER HEX HEAD CAP SCREW-5/16-18 X 3/4" ST 5 REAR COVER SIDE COVER ISRNG-138 1-3/8" SNAP RING BOOM PINIMAIN SIDE COVER BOOM PINIMAIN							
IHUGS02520075 HEX HEAD CAP SCREW-1/4/20 X 3/4" 5 LOWER COVER IHUGS02520075-F FLATWASHER-1/4" 5 LOWER COVER IHUGS02520075-F HEX HEAD CAP SCREW-1/4/20 X 3/4" ST 5 REARCOVER IHUGS0250050-F HEX HEAD CAP SCREW-1/4/20 X 1/2" ST 1 CORDRELL CABLE CLAMP IHUGS0250050-F HEX HEAD CAP SCREW-5/16-18 X 3/4" ST 1 SIDE COVER ISRNG-138 1-3/8" SMAPRING 1 BOOMPIN (MAIN)			2			RRODPIN	
ILWSH-025 LOCK WASHER-1/4" 5 LOWER COVER IFW3H025 FLAT WASHER-1/4" 5 REARCOVER IHHCS02520005-F HEX HEAD CAP SCREW-1/4/20X 3/4"ST 5 RCARCOVER IHHCS0250005-F HEX HEAD CAP SCREW-1/4/20X 1/2"ST 5 RCARCOVER ISRNG-138 1-3/0"SMAPRING 3 SIDE COVER ISRNG-138 1-3/0"SMAPRING 1 BOOMPIN(MAIN)							
IHVSH025 FLAT WASHER-1/4* 5 LOWER COVER IHCS02520050-F HEX HEAD CAP SCREW-1/4/20 X 3/4*ST 5 REARCOVER IHCS02520050-F HEX HEAD CAP SCREW-5/16-18 X 3/4*ST 1 SIDECOVER ISRNG-138 1-3/8*SNAPRING 1 BOOMPIN(MAIN)							
IHH-CS02520005-F HEX HEAD CAP SCREW - 1/4-20 X 3/4" ST 5 REARCOVER CORDREL CABLE CLAMP IHH-CS025118075-F HEX HEAD CAP SCREW - 5/16-18 X 3/4" ST 3 SIDE COVER SIDE COVER ISRNG-138 1-3/8" SNAP RING 1 SIDE COVER BOOM PIN (MAIN)		1					
IHHCS02520050-F HEX HEAD CAP SCREW - 1/4-20 X 1/2' ST 1 CCRD REL CABLE CLAMP SIDE COVER SIDE COVER SIDE COVER BOOMPIN (MAIN)							
						CLAMP	
			-18 X 3/4" ST 3		SIDECOVER		
REPL. FASTENERS LIST 2-15-07 C400	!SRNG-138	1-3/8" SNAP RING	1		BOOM PIN (MAIN)		
REPL. FASTENERS LIST 2-15-07 C400							
REPL. FASTENERS LIST 2-15-07 C400							
REPL. FASTENERS LIST 2-15-07 C400							
REPL. FASTENERS LIST 2-15-07 C400							
REPL. FASTENERS LIST 2-15-07 C400							
REPL. FASTENERS LIST 2-15-07 C400							
REPL. FASTENERS LIST 2-15-07 C400							
REPL. FASTENERS LIST 2-15-07 C400							
REPL. FASTENERS LIST 2-15-07 C400							
REPL. FASTENERS LIST 2-15-07 C400							
REPL. FASTENERS LIST 2-15-07 C400							
REPL. FASTENERS LIST 2-15-07 C400							
REPL. FASTENERS LIST 2-15-07 C400							
REPL. FASTENERS LIST 2-15-07 C400							
REPL. FASTENERS LIST 2-15-07 C400							
REPL. FASTENERS LIST 2-15-07 C400							
REPL. FASTENERS LIST 2-15-07 C400							
REPL. FASTENERS LIST 2-15-07 C400							
REPL. FASTENERS LIST 2-15-07 C400							
REPL. FASTENERS LIST 2-15-07 C400							
REPL. FASTENERS LIST 2-15-07 C400							
REPL. FASTENERS LIST 2-15-07 C400							
REPL. FASTENERS LIST 2-15-07 C400							
REPL. FASTENERS LIST 2-15-07 C400							
REPL. FASTENERS LIST 2-15-07 C400							
REPL. FASTENERS LIST 2-15-07 C400							
REPL. FASTENERS LIST 2-15-07 C400							
VENTURO MFG., INC.				~-			
ENIUKO MFG., INC. CINCINNATI, OHIO ET18K(X) - 21389			REPL. FA	ST	ENERS LIST	2-15-07	C400
ET18K(X) - 21389						SUPERCEDES	04000
			ET18K(X)			-	21389

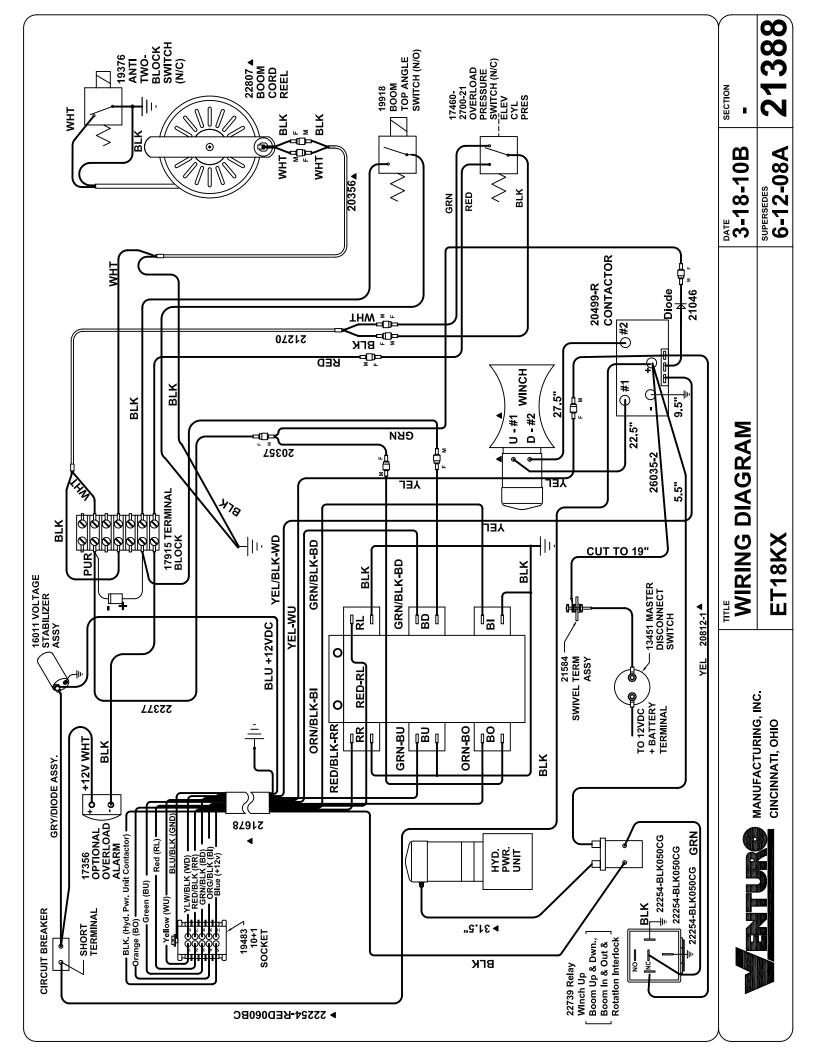


01200	SUPERSEDES			OHO	CINCINNATI, OHIO
C400	рате 4-21-08	200 BOOM PARTS LIST	21200	MANUFACTURING. INC.	ANUFACT
Ŷ		DESCRIPTION	PART NUMBER	EXPLODED/QTY.	ITEM NO.
		PRIMARY BOOM WELDED ASSEMBLY	212(-
		BOOM BEARING - 2 X 3 X 1/2	21208	2	2
		PRIMARY BEARING RETAINING BAR	21207	_	e
DRAWING 21310	DRAWIN	BOOM BEARING - 1-1/2 X 2 X 7/16	21209	5	4
RS	REF PARTS	SECONDARY / TERTIARY WELDED ASSEMBLY	21203	-	5
		EXTENSION CYLINDER	21201		. 9
		THRUST PIN - EXTENSION CYLINDER	21211	4	0
		KELAINING KING - 3/4 SHAFI DIA.	10005	α	7 0
			19880		10
			IHHCS05013100	2	=
		FLAT W ASHER 1/2"	IFW SH-050	2	12
		1/2-13 NYLON INSERT JAM NUT	IJNUT-05013N	2	13
		CABLE GUIDE WEAR STRIP	19881	-	14
		PAN HEAD CAP SCREW - 1/4-20 X 5/8 LONG	IPHCS02520063	-	15
		NYLON INSERT JAM NUT - 1/4-20	IJNUT-02520N	_	16
		BOOM PIN	19258-1	-	17
	1	BOOM SHEAVE WITH BUSHING	23925		18
		SPACER - 23925 SHEAVE	23924		19
		SHEAVE AXLE 3/4 X 2 W / 1" SHANK	17059-6		20
			II NIIT-07510	4	21
			13459-1	10	22
		SPACER, BOOM ARROW 1/2" O.D.	22490	2	23
		ACORN NUT 1/4-20 STAINLESS		- m	24
		ANTI-TWO BLOCK ASSEMBLY - L.H.	21276		25
		CABLE CLAMP - 1/4	19769		26
		100K W & SHEP - 11/1.		7 -	07 77
		LOCK W ASHER 3/8"	ILW SH-038	4 (29
		JAM NUT - 3/8-16 GRADE 5	iJNUT-03816	2	30
		CNTRSNK ALLEN HEAD CAP SCREW 3/8-16 X 1" LG	ICACS03816100	2	31
		HEX HEAD CAP SCREW - 3/8-16 X 3/4 LONG	IHHCS03816075	2	32
		SOCKET HEAD CAP SCREW 1/2-13 X 2" LONG	ISHC S05013200	5	33
		LOCK WASHER 1/2" HI COLLAR	ILWSH-050-HC	0	34
	-	POLY BEARING - PRIMARY BOOM PIVOT	21206	5	35
		BOOM PIVOT PIN	21127		36
		TOP SHIM	22146	m	37
		LOWER STOP BLOCK	22145		38

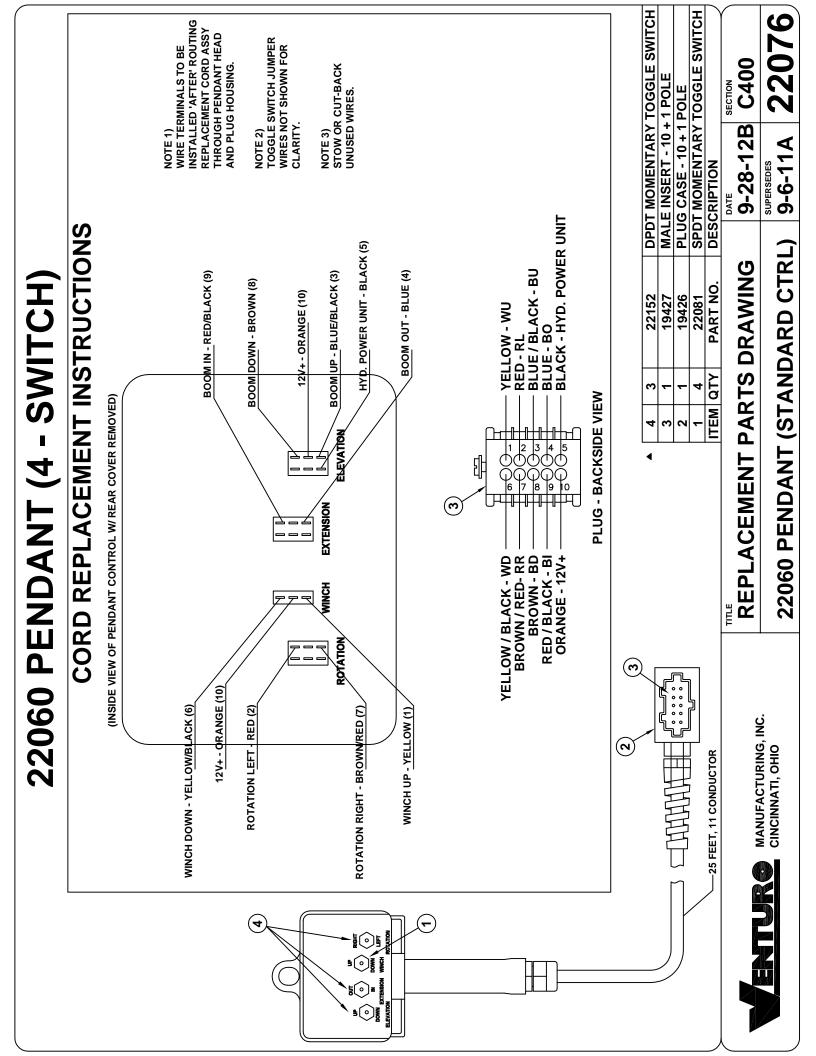
ENTURG

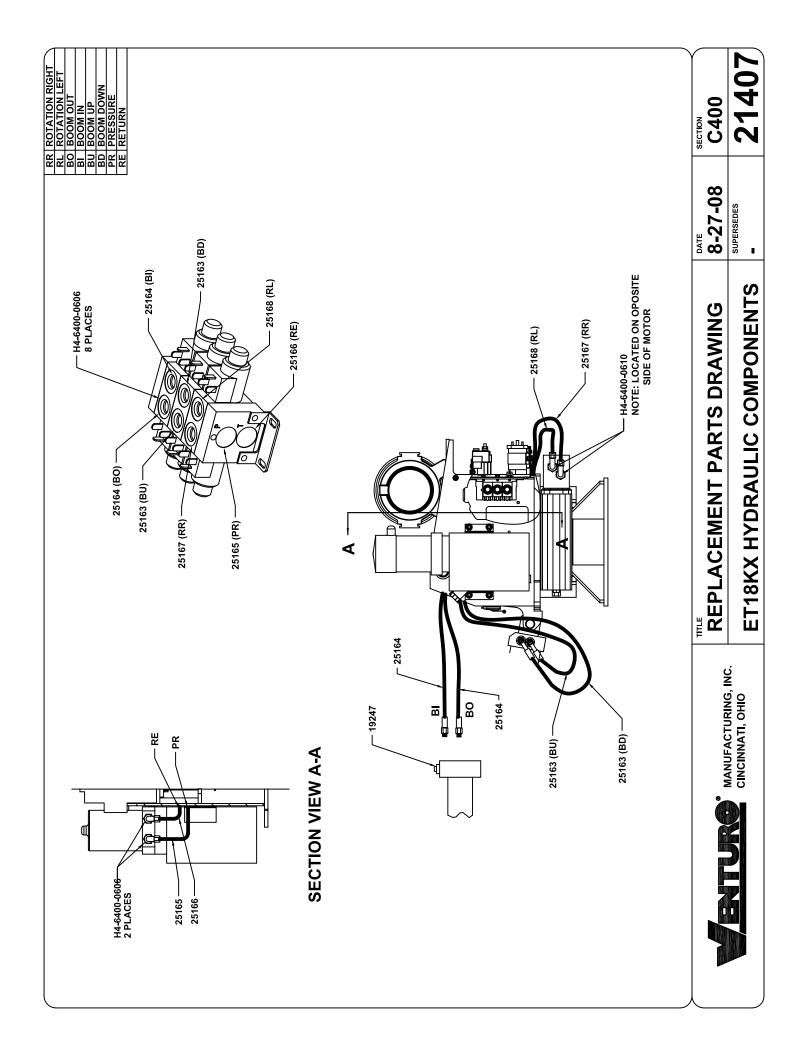
	HER - 5/16"	SOCKET HEAD CAP SCREW - 5/16-18 x 1/2"	CABLE CLAMP - 3/4" × 13/32" HOLE	SNAP BUSHING - 3/8" I.D. SNAP RIISHING - 1/2" I.D	ANTI TWO-BLOCK HOUSING ASSEMBLY	IGHT ASSY	LASSY	CH	DESCRIPTION	DATE 10-7-09D C400	SUPERSEDES 4-23-08C 21275
	LOCK WASHER 5/16"			SNAP BUSI	ANTI TWO-	CABLE WEIGHT ASSY	CORD REEL ASSY	LIMIT SWIT			STEM
	ILWSH-031	ISHCS03118050-5	19275	19270	21291	19377-2	22683	19376	PART NO.	REPLACEMENT PARTS DWG	21276 ANTI-TWO-BLOCK SYSTEM
	9 - 4	8		0 4	+	. 6	2 1	1	ITEM QTY	MENT P	-I-TWO-
WIRE TIE CABLE & CUT OFF STEM	SET COLLAR - 3/32"	LOCK WASHER - 1/4"	ACORN NUT - 1/4-20	HEX NUI - 1/4-20 HEX HEAD CAP SCREW - 1/4-20 x 3/4" GR 5			FLAT WASHER - #6		PAN HEAD MACHINE SCREW - #6-32 x 1 1/4" ITEM OTY		
	SET COL	LOCK W	ACORN		_	+	FLAT WP	HEX NUT -#6-32	PAN HE	MANUFACTURING INC.	CINCINNATI, OHIO
	19302	iLWSH-025	IANUT-02520	IHNU1-02520 IHHCS02520075-5	IHHCS02520175	iLWSH-#06	iFWSH-#06	IHNUT-#0632	PHMS#632125		
(E) (B)	▲ 20 1	19 1		16 1	+	+		12 2	11 2		

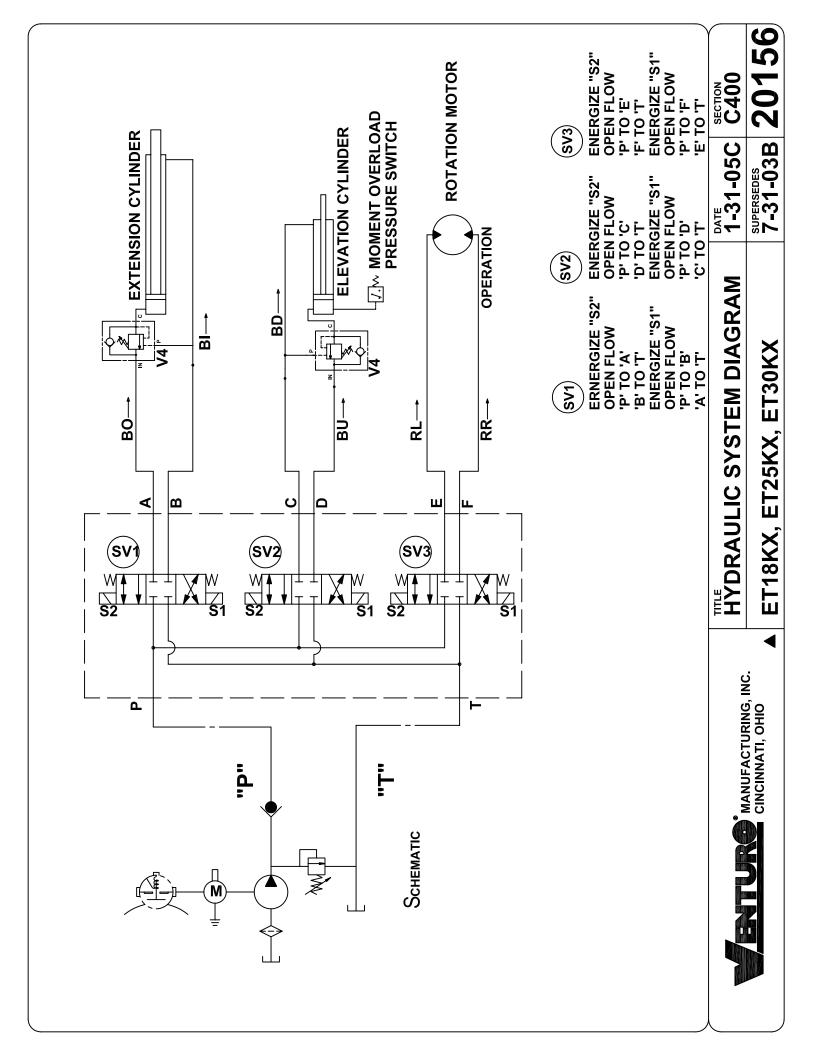


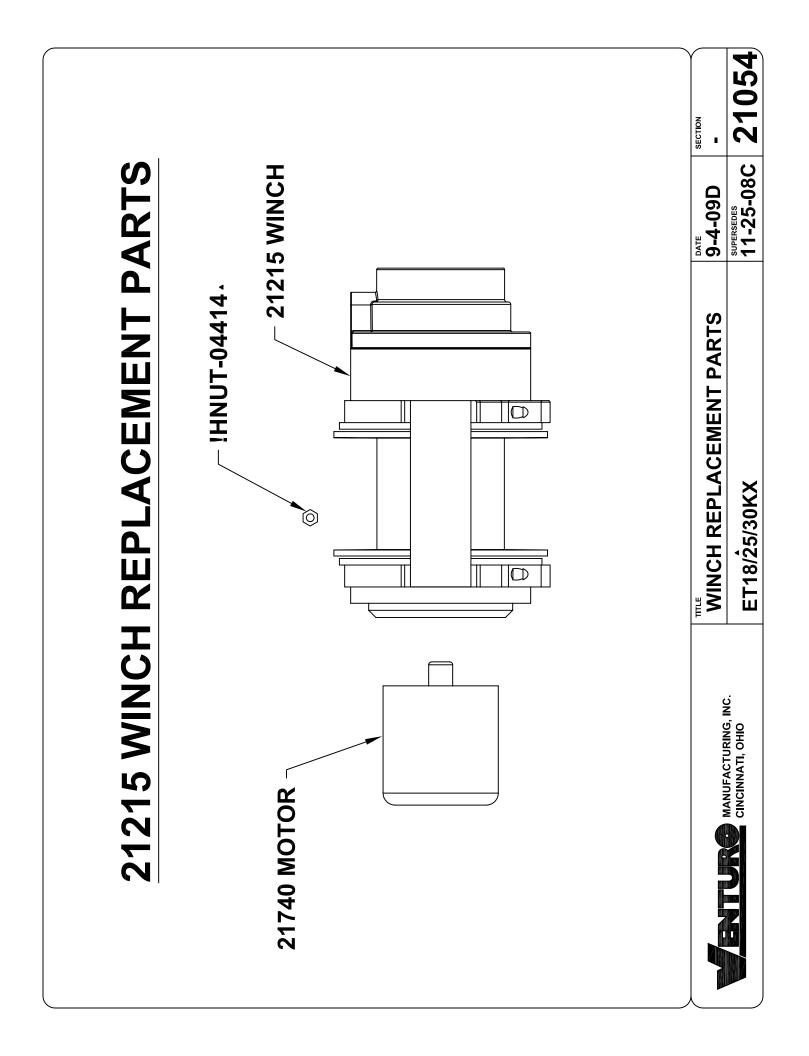


SV		AND 167 EL TERM				
					1	
				26035-1 —	10	8
		SWI	VEL PIGTA	IL - REF	<u> </u>	10
					$\langle \rangle$	
ITEM	QTY	PART NO.		DESCRIPTION		
1	1	16783	PIGTAIL &	STUD ASSY		
* 2	2	14357-1	FIBER WA	ASHER	2\1\8	
			5/8" I.D. x	1 1/16" O.D. x 1/16" THK		
* 3	1	14233		NG BUSHING		(\bigcirc)
4	1	14232		RTED FLARE NUT	6	
5	1	!FWSH-113SAE	FLAT WA		A A	
				D. x 2 3/4" O.D. x 3/16" THK	214	
* 6	1	14357-2	FIBER W		3	
				1 1/4" O.D. x 1/16" THK		
* 7	2	!FWSH-063SAE		SHER - 5/8" SAE	3	$\overline{\mathbf{O}}$
* 8	1	21273		M NUT - 5/8"-11 W/ SET SCREW		
* 9	1	5612-162-62	TEFLON V		35	
				x .875" O.D. x .062" THK		\bigcirc
*10	1	5714-113-62	BRASS W	ASHER		\bigcirc
*11	1	LC-098K-00	SPRING			
10	4	!JNUT-06311N		x .098" W x 1.00" F.L. OCK-JAMNUT - 5/8"-11		
	1 1	LOCTITE-24205		CAPSULE GRADE 242 BLUE	2	
*13 *14	1	19368		PLACEMENT PARTS DWG		\bigcirc
*14	1	12534-5		OD x 14GA ZINC BUSHING	(15)	
*13	I	12334-3		OD X 14GA ZINC BOSTING		
* ITEM	S INCL	UDED IN <u>16780-</u>	<u>KIT</u> (REPL	ACEMENT PARTS KIT)		
		L TERMINAL ASS				
		GEABLE WITH 14		L TERMINAL	(1)	
ASSY (ON ET:	20000 & ET20K(X) CRANES			●
<u>́л</u> то	ORQUI	E TO 30 FT-LBS				\mathbb{H}
<u></u> SI	ECURE		242 BLUE			
3 16	780-1	ASSY DOESN'T I	NCLUDE IT	EM 4 OR 5		Ŵ,
					date 8-12-09F	section C400
		MFG., INC CINCINNA		ET18/25/30/36K(X)-	SUPERSEDES	19368









	FIELD SERVICE LABEL KIT	рате вестои вестои 10-11-05 С400	SECTION C400
CINCINNATI, OHIO	ET18KX	SUPERSEDES	20818

PART NO.	, FD	PART NO. QTY. DESCRIPTION
14473-2	ო	DECAL, GREASE
17389	~	DECAL, VENTURO - MEDIUM
15401	-	DECAL, UNLAWFUL TO OPERATE
21190-1	-	DECAL, BOOM CAPACITY ET/HT18K(X) RIGHT
21190-2	-	DECAL, BOOM CAPACITY ET/HT18K(X) LEFT
21192	2	DECAL, MODEL NAME DECAL
15392	-	DECAL, DANGER ELECTROCUTION HAZARD
15391	-	DECAL, CRANE NOT PASSENGER LIFT
15390	-	DECAL, CAUTION, INSTRUCTIONS
13397	-	DECAL, OIL LEVEL
15398	-	DECAL, UNPLUG PENDANT
21305	-	INST. DWG DECAL PLACEMENT
20174	-	DECAL, GROUND CABLE ATTACH TO TRUCK FRAME





LIMITED WARRANTY POLICY

This limited policy warrants new products of Venturo be free from defects in material and workmanship for a period of one (1) year from date of original installation. This warranty covers:

- Repair or replacement of product
- Labor to repair or replace product
- Freight to return and/or replace product

We shall not be liable for any contingent liabilities arising out of the improper function of any products. Warranty shall become void if the product is improperly installed, modified, damaged, abused or used for application other than intended use.

WARRANTY CLAIMS

Venturo Manufacturing, Inc. will make a good faith effort for prompt correction or other adjustment with respect to any product, which proves to be defective after our inspection and within the warranty period. Before any repairs are attempted or before returning any product, your Venturo Distributor is required to obtain a warranty claim number. This number is necessary for any claim to be considered. To obtain a warranty claim number, Venturo requires the model and serial number. Only authorized Venturo Distributor call the **Warranty Claim Department – 513-772-8448**.

WARNING – It is the responsibility of the installer to insure the installation is completed according to the manufacturer's recommendations, insure the ultimate user understands how to operate product in a safe manner and understands the need for regular service and maintenance by an authorized Venturo Distributor. No modifications or alterations may be made to any Venturo products without the expressed written consent of the manufacturer. Reinstallation of any Venturo product must be done by an authorized Venturo Distributor, to the standards of the industry including maintenance, service and affixing of all instruction, safety and warning decals. Users should again be instructed as to the safe operation at time of delivery. Maintenance, service, operation and safety warning decals are available on request from Venturo Manufacturing, Inc.

VENTURO MANUFACTURING, INC

DIVISION OF COLLINS ASSOCIATES, INC 12110 BEST PLACE • CINCINNATI, OHIO 45241 513.772.8448 www.venturo.com